

United States Department of Agriculture National Agricultural Statistics Service

South Carolina Crop Progress and Condition Report



Cooperating with the South Carolina Department of Agriculture

Southern Region, South Carolina Field Office · 208G Wholesale Lane · West Columbia, SC 29172 · (803) 734-2506 www.nass.usda.gov

May 30, 2017 Media Contact: Eddie Wells

General

According to the National Agricultural Statistics Service in South Carolina, there were 4.4 days suitable for fieldwork for the week ending Sunday, May 28, 2017. Precipitation estimates for the state ranged from 0.9 inches of rain up to 7.6 inches. Average high temperatures ranged from the low 70s to the mid 80s. Average low temperatures ranged from the mid 50s to the mid 60s.

County Comments

Recent rains really helped crop and pasture conditions. **Morris Warner, Oconee County**

Much needed rain fell in our area over the weekend as corn is starting to tassel. Tomato wilt virus in tobacco is a little more prevalent this year, and the damage is a little more extensive than in years past. Cotton and peanuts have been planted and have emerged. Soybeans will continue to be planted as weather permits for the next couple weeks.

Rusty Skipper, Horry County

Soil moisture is good. Final planting continued this week. Cotton and peanut planting should be mostly completed this coming week. There is moderate thrips damage to early planted cotton and peanuts, but later planted crops seem to have missed the worst damage.

Charles Davis, Calhoun County

Rain events kept farmers out of the field, but it was a timely rain for corn. Some sweet corn is silking. Tomatoes are progressing, but some are not setting fruit as heavily as normal.

Mark Nettles, Orangeburg County

Thunderstorms in the beginning of the week stalled fieldwork until Saturday. Excessive rain formed gullies in some fields. The rain, however, improved the condition and yield potential of field corn. Emerged cotton, soybeans, and peanuts are being inspected for disease, but no problems reported so far.

Hugh B. Gray, Allendale County

Crop Progress for Week Ending 05/28/17

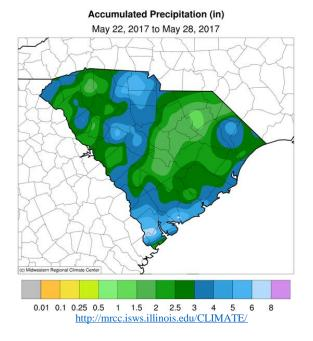
Crop stage	This week	Prev week	Prev year	5 Year avg
	(percent)	(percent)	(percent)	(percent)
Corn - Silking	2	NA	NA	NA
Cotton - Planted	77	64	70	77
Cotton - Squaring	0	NA	0	0
Hay - 1st Cutting	56	50	74	NA
Oats - Harvested	5	1	30	21
Peaches - Harvested	2	0	8	9
Peanuts - Planted	86	70	73	81
Rye - Harvested	8	4	11	13
Soybeans - Planted	41	32	53	48
Soybeans - Emerged	26	16	28	31
Winter wheat - Harvested	5	1	5	10

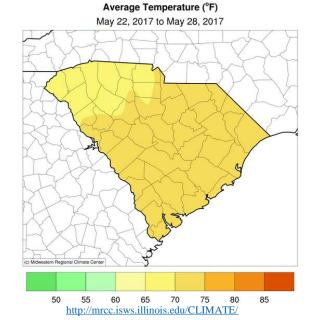
Crop Condition for Week Ending 05/28/17

Crop	Very poor	Poor	Fair	Good	Excellent
	(percent)	(percent)	(percent)	(percent)	(percent)
Cattle	0	0	15	79	6
Corn	0	0	16	54	30
Cotton	0	0	27	73	0
Oats	0	7	39	54	0
Pasture and range	0	0	17	76	7
Peaches	44	48	8	0	0
Peanuts	0	0	13	87	0
Rye	1	11	50	38	0
Tobacco	0	0	28	72	0
Winter wheat	0	5	53	42	0

Soil Moisture for Week Ending 05/28/17

Topsoil	This week	Previous week	5 Year avg	
	(percent)	(percent)	(percent)	
Very shortShortAdequateSurplus.	0 7 87 6	3 46 51 0	3 20 67 10	
Subsoil	This week	Previous week	5 Year avg	
	(percent)	(percent)	(percent)	
Very short	0	2	NA	
Short	17	32	NA	
Adequate	75	66	NA	

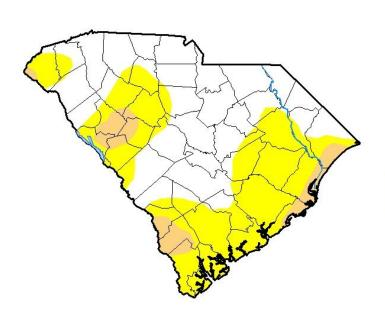




For the state's complete Weekly Weather Summary http://www.dnr.sc.gov/climate/sco/ClimateData/cli_reports_2017.php

U.S. Drought Monitor

South Carolina



May 23, 2017 (Released Thursday, May. 25, 2017) Valid 8 a.m. EDT

Drought Conditions (Percent Area)

	None	D0-D4	D1-D4	D2-D4	D3-D4	D4
Current	50.94	49.06	7.84	0.00	0.00	0.00
Last Week 05-16-2017	39.27	60.73	15.55	0.08	0.00	0.00
3 Month's Ago 02-21-2017	59.51	40.49	24.57	8.55	0.00	0.00
Start of Calendar Year 01-03-2017	27.80	72.20	30.28	19.83	4.12	0.00
Start of Water Year 09-27-2016	73.62	26.38	14.28	1.45	0.00	0.00
One Year Ago 05-24-2016	83.07	16.93	8. 15	0.00	0.00	0.00

In	tensity:	
	D0 Abnormally Dry	D3 Extreme Drought
	D1 Moderate Drought	D4 Exceptional Drought
	D2 Savere Drought	

The Drought Monitor focuses on broad-scale conditions. Local conditions may vary. See accompanying text summary for forecast statements.

Author:
Brad Rippey
U.S. Department of Agriculture









http://droughtmonitor.unl.edu/