

United States Department of Agriculture National Agricultural Statistics Service



U.S. American Indian Agriculture at a Glance

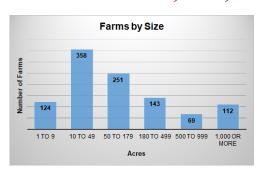
The 2017 Census of Agriculture shows us that U.S. farmers and ranchers are becoming more diverse and that the number of American Indian or Alaska Native farm operators continues to rise.

The 2017 Census counted a total of 79,198 American Indian or Alaska Native operators on 60,038 farms and ranches across the United States.

When compared to all farms nationwide, those with American Indian or Alaska Native principal operators tend to be smaller in terms of sales but significantly larger in size. These operations are also less likely to have Internet access.

Flathead Reservation Farm Numbers

The Flathead reservation contains 1,057 farms in total. Land in farms is a total of 1,294,446 acres.

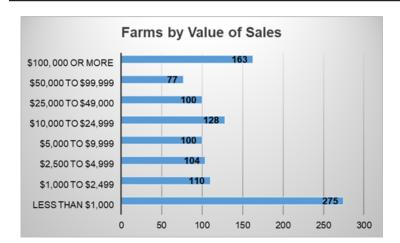


The market value of agriculture products sold for Flathead reservation was

\$70,082,000

The market value of agriculter products sold for Flathead reservation and operated by American Indians was

\$11,988,000



United States Department of Agriculture National Agricultural Statistics Service According to the 2017 Census of Agriculture, the

Flathead reservation had

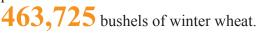
1,807 total producers with 1,047 being male and 760 being female.




There were 31

Farms that planted

7,188 acres
of All Wheat for
Grain according to the
2017 Census of
Agriculture.
This resulted in the
production of





held an inventory of Cattle and Calves reaching 70,240 head.

Total Hay and Haylage acreage was

59,777 resulting in the

production of

150,715 Tons of Hay and Haylage.



The average age of the Flathead Farmer is

58.6

1,351 of the 1,807

producers, have worked on the farm 10 years or greater.