
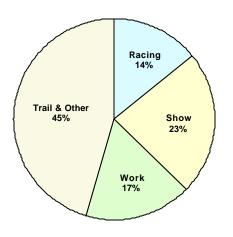




During 2001	Racing Operations	Show or Competition Operations	Work Operations	Trail or Recreation and Other Operations	All Operations
Foals Born Alive Born Dead Full Term Born Dead Premature Total Foals	2,080 210 240 2,530	3,540 270 350 4,160	<u>Number</u> 2,770 180 140 3,090	6,870 490 710 8,070	15,260 1,150 1,440 17,850
Born Dead	450	620	320	1,200	2,590
Died Less Than 3 Days	60	120	50	320	550
Died 3 to 30 Days Old	60	40	80	190	370
Total Foal Mortality	570	780	450	1,710	3,510
Total Equine	10,360	38,970	26,470	84,200	160,000
Operations With Foals	680	1,660	1,190	4,025	7,555
Total Operations	1,000	6,120	4,850	22,030	34,000

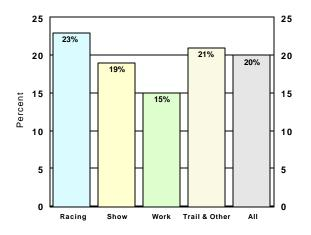
FOALS BORN IN INDIANA DURING 2001



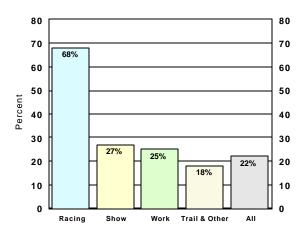


Total = 17,850 Foals

Foal Mortality Rate Percent by Type of Operation



Operations With Foals During 2001 Percent of Operations, by Type



Equine Foaled During 2001 Percent of Inventory, by Type of Operation

