

# **United States Department of Agriculture National Agricultural Statistics Service**



# **Pacific Region - Labor**

Cooperating with the California Employment Development Department, and Hawaii and Nevada Departments of Agriculture Pacific Regional Office · P.O. Box 1258 · Sacramento, CA 95812 · (916) 738-6600 · (855) 270-2722 Fax · www.nass.usda.gov/ca

#### Released: February 11, 2021

#### Number of Workers, Gross Hours and Base Hours Worked - Selected Regions and United States: October 11-17, 2020 [Excludes agricultural service workers and Alaska]

	Hired workers							
Region	Number	Expected to b	be employed	Number of hours worked				
	of Workers	150 days or more	149 days or less	Gross hours	Base hours			
	(1,000)	(1,000)	(1,000)	(hours per week)	(hours per week)			
California Hawaii Mountain II <sup>1</sup>		141 3 17	27 1 2	42.9 35.6 41.3	39.9 35.0 40.6			
United States	758	577	181	42.1	40.8			

<sup>1</sup> Mountain II Region includes Colorado, Nevada, and Utah

# Number of Workers, Gross Hours, and Base Hours Worked — Selected Regions and United States: July 12-18, 2020

[Excludes agricultur	al service workers and Alaska]	

	Hired workers							
Region	Number	Expected to b	be employed	Number of hours worked				
,	of Workers	150 days or more	149 days or less	Gross hours	Base hours			
	(1,000)	(1,000)	(1,000)	(hours per week)	(hours per week)			
California Hawaii Mountain II <sup>1</sup>		137 3 17	32 1 4	42.1 36.3 41.0	40.5 35.9 40.4			
United States	777	575	202	41.4	40.5			

<sup>1</sup> Mountain II Region includes Colorado, Nevada, and Utah

#### Gross Wage and Base Wage Rates by Type of Worker <sup>1</sup> — Selected Regions and United States: October 11-17, 2020

[Excludes agricultural service workers and Alaska]

Region	Field Workers		Livestock Workers		Field and livestock combined		Wage rates for all hired workers	
	Gross wage	Base wage	Gross wage	Base wage	Gross wage	Base wage	Gross wage	Base wage
	(dollars per hour)	(dollars per hour)	(dollars per hour)	(dollars per hour)				
California Hawaii Mountain II <sup>2</sup>	16.50 16.00 14.80	16.20 15.75 14.62	16.25 17.70 14.70	16.05 17.55 14.58	16.46 16.27 14.75	16.17 16.04 14.60	17.64 18.13 15.42	17.41 17.94 15.29
United States	15.28	14.99	14.62	14.51	15.10	14.86	15.87	15.65

<sup>1</sup> Benefits, such as housing and meals, are provided to some workers but the values are not included in either the gross wage rates or the base wage rates.

<sup>2</sup> Mountain II Region includes Colorado, Nevada, and Utah

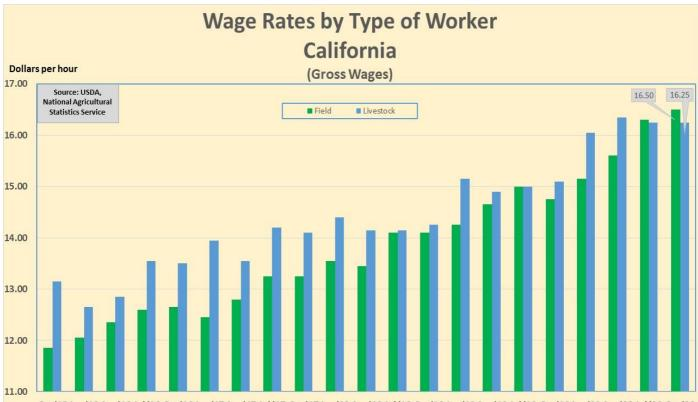
#### Gross Wage and Base Wage Rates by Type of Worker <sup>1</sup> — Selected Regions and United States: July 12-18, 2020

[Excludes agricultural service workers and Alaska]

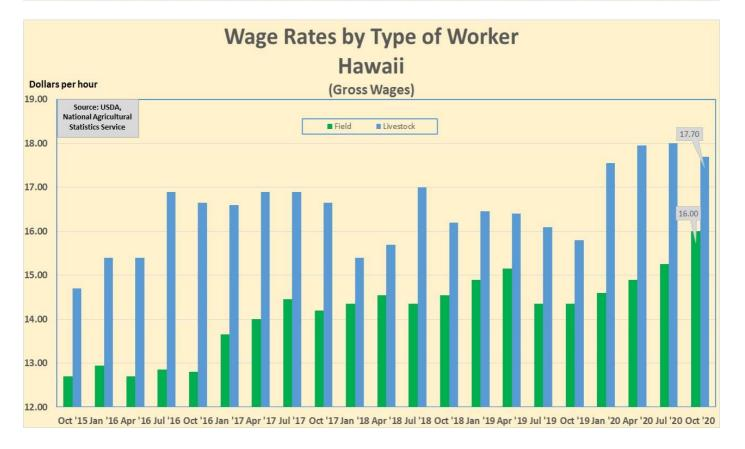
Region	Field Workers		Livestock Workers		Field and livestock combined		Wage rates for all hired workers	
	Gross wage	Base wage	Gross wage	Base wage	Gross wage	Base wage	Gross wage	Base wage
	(dollars per hour)	(dollars per hour)	(dollars per hour)	(dollars per hour)				
California	16.30	16.20	16.25	16.10	16.29	16.18	17.53	17.45
Hawaii Mountain II <sup>2</sup>	15.25 14.81	15.15 14.70	18.00 14.57	17.90 14.49	15.90 14.70	15.80 14.60	17.74 15.28	17.64 15.18
United States	14.98	14.86	14.50	14.38	14.85	14.73	15.62	15.51

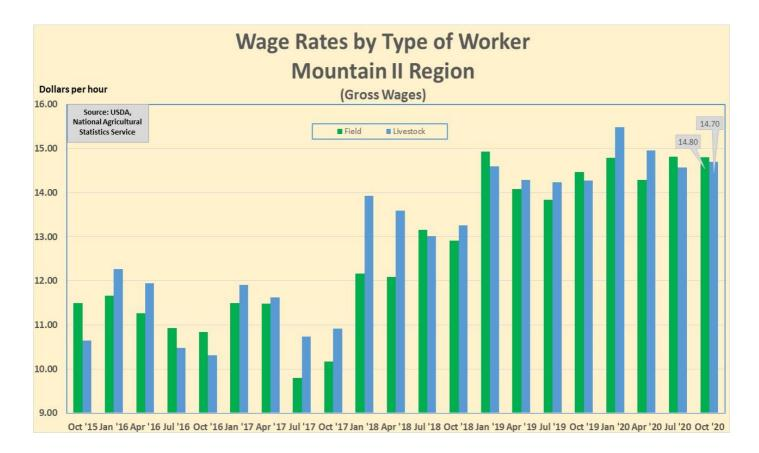
<sup>1</sup> Benefits, such as housing and meals, are provided to some workers but the values are not included in either the gross wage rates or the base wage rates.

<sup>2</sup> Mountain II Region includes Colorado, Nevada, and Utah



Oct '15 Jan '16 Apr '16 Jul '16 Oct '16 Jan '17 Apr '17 Jul '17 Oct '17 Jan '18 Apr '18 Jul '18 Oct '18 Jan '19 Apr '19 Jul '19 Oct '19 Jan '20 Apr '20 Jul '20 Oct '20





# Access to NASS Reports

Access the National publication for this release at: https://usda.library.cornell.edu/concern/publications/x920fw89s

For your convenience, you may access NASS reports and products the following ways:

- > All reports are available electronically, at no cost, on the NASS web site: www.nass.usda.gov.
- Both state and national and reports are available via a free e-mail subscription. To set-up this free subscription, visit the links below:

## **State Reports**

https://www.nass.usda.gov/Publications/Subscribe\_to\_State\_Reports/index.php

## **National Reports**

https://usda.library.cornell.edu/ https://www.nass.usda.gov/Newsroom/Subscribe/index.php

For more information on NASS surveys and reports, call the NASS Agricultural Statistics Hotline at (800) 727- 9540, 7:30 a.m. to 4:00 p.m. ET, or e-mail: <u>nass@nass.usda.gov</u>.

The U.S. Department of Agriculture (USDA) prohibits discrimination against its customers, employees, and applicants for employment on the basis of race, color, national origin, age, disability, sex, gender identity, religion, reprisal, and where applicable, political beliefs, marital status, familial or parental status, sexual orientation, or all or part of an individual's income is derived from any public assistance program, or protected genetic information in employment or in any program or activity conducted or funded by the Department. (Not all prohibited bases will apply to all programs and/or employment activities.)