

United States Department of Agriculture National Agricultural Statistics Service

Arkansas Chickens and Eggs

Released: January 22, 2024



Delta Region - Arkansas Field Office

10800 Financial Centre Parkway, Suite 110, Little Rock, Arkansas 72211 (501) 228-9926 · (855) 270-2705 FAX · www.nass.usda.gov

Cooperating with the Arkansas Department of Agriculture

This report contains the results from the **Monthly Chicken and Egg Report**. These data are also posted on our web site at https://www.nass.usda.gov/ar and in a more detailed report at https://www.nass.usda.gov. Thanks to all who responded to this survey.

December Egg Production Up 2 Percent from Last Year

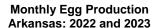
Egg production in Arkansas totaled 346 million eggs during December 2023, up 4 percent from the previous month and up 2 percent from December 2022. The number of layers during December 2023 averaged 15.7 million, up slightly from the previous month and up slightly from this time last year. Egg production per 100 layers averaged 2,199 eggs, up 3 percent from the previous month and up 2 percent from a year ago.

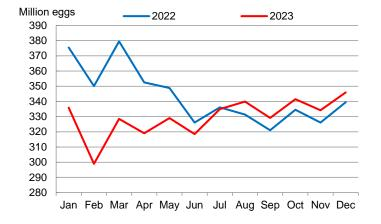
United States egg production totaled 9.45 billion during December 2023, up 3 percent from last year. The average number of layers during December 2023 totaled 384 million, up 2 percent from last year. December egg production per 100 layers was 2,462 eggs, up 1 percent from December 2022.

Broiler-Type Chicks Hatched Down Slightly

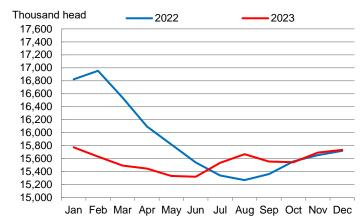
Broiler-type chicks hatched in Arkansas during December 2023 totaled 86.1 million, down slightly from December 2022.

Broiler-type chicks hatched in United States during December 2023 totaled 849 million, down 1 percent from December 2022.





Average Layers During the Month Arkansas: 2022 and 2023



Layers on Hand and Eggs Produced - Arkansas, Surrounding States, and United States: During December 2022 and 2023

State	All layers		Eggs per 100 for all layers		Total egg production		Total egg production by dozen	
	2022	2023	2022	2023	2022	2023	2022	2023
	(1,000 layers)	(1,000 layers)	(eggs)	(eggs)	(million eggs)	million eggs)	(1,000 dozen eggs)	(1,000 dozen eggs)
Alabama Arkansas Mississippi Missouri Oklahoma Texas	11,288 15,718 5,584 13,732 2,486 23,598	11,533 15,733 5,680 13,574 2,334 23,312	1,914 2,159 2,196 2,576 2,043 2,403	1,868 2,199 2,190 2,581 2,095 2,434	216.0 339.4 122.6 353.8 50.8 567.1	215.4 345.9 124.4 350.3 48.9 567.4	18,000.0 28,283.4 10,216.6 29,483.4 4,233.4 47,258.3	17,950.0 28,825.1 10,366.7 29,191.7 4,075.0 47,283.3
United States	375,943	383,968	2,434	2,462	9,148.9	9,453.4	762,408.2	787,783.6

Broiler-Type Chicks Hatched - Arkansas, Surrounding States, and United States: December 2022 and 2023

	During December					
State	2022	2023	Percent of previous year			
	(1,000 chicks)	(1,000 chicks)	(percent)			
Alabama Arkansas Louisiana Mississippi Missouri Oklahoma Texas	124,777 86,214 12,197 60,137 35,708 25,561 64,398	121,597 86,099 11,899 60,646 31,393 23,715 65,397	97 100 98 101 88 93 102			
United States	853,712	849,400	99			