

United States Department of Agriculture National Agricultural Statistics Service

Arkansas Chickens and Eggs

Released: December 21, 2023



Delta Region - Arkansas Field Office

10800 Financial Centre Parkway, Suite 110, Little Rock, Arkansas 72211 (501) 228-9926 · (855) 270-2705 FAX · www.nass.usda.gov

Cooperating with the Arkansas Department of Agriculture

This report contains the results from the **Monthly Chicken and Egg Report**. These data are also posted on our web site at https://www.nass.usda.gov/ar and in a more detailed report at https://www.nass.usda.gov. Thanks to all who responded to this survey.

November Egg Production Up 2 Percent from Last Year

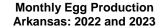
Egg production in Arkansas totaled 334 million eggs during November 2023, down 2 percent from the previous month but up 2 percent from November 2022. The number of layers during November 2023 averaged 15.7 million, up 1 percent from the previous month and up slightly from this time last year. Egg production per 100 layers averaged 2,126 eggs, down 3 percent from the previous month but up 2 percent from a year ago.

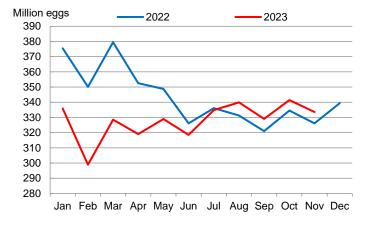
United States egg production totaled 9.30 billion during November 2023, up 4 percent from last year. The average number of layers during November 2023 totaled 390 million, up 3 percent from last year. November egg production per 100 layers was 2,385 eggs, up 1 percent from November 2022.

Broiler-Type Chicks Hatched Down 5 Percent

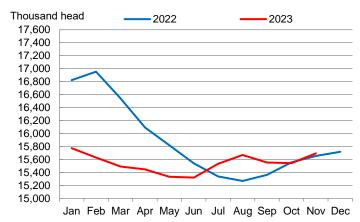
Broiler-type chicks hatched in Arkansas during November 2023 totaled 78.4 million, down 5 percent from November 2022.

Broiler-type chicks hatched in United States during November 2023 totaled 788 million, down 3 percent from November 2022.





Average Layers During the Month Arkansas: 2022 and 2023



Layers on Hand and Eggs Produced - Arkansas, Surrounding States, and United States: During November 2022 and 2023

State	All layers		Eggs per 100 for all layers		Total egg production		Total egg production by dozen	
	2022	2023	2022	2023	2022	2023	2022	2023
	(1,000 layers)	(1,000 layers)	(eggs)	(eggs)	(million eggs)	million eggs)	(1,000 dozen eggs)	(1,000 dozen eggs)
Alabama	11,166 15,653 5,774 13,763 2,384 23,254	11,676 15,692 5,700 13,615 2,245 23,134	1,887 2,083 2,134 2,534 1,951 2,367	1,864 2,126 2,100 2,569 2,045 2,362	210.7 326.1 123.2 348.8 46.5 550.5	217.6 333.6 119.7 349.8 45.9 546.5	17,558.4 27,174.9 10,266.6 29,066.7 3,875.0 45,875.0	18,133.3 27,800.0 9,974.9 29,150.0 3,825.0 45,541.7
United States	377,842	390,106	2,368	2,385	8,947.2	9,302.4	745,600.1	775,199.5

Broiler-Type Chicks Hatched - Arkansas, Surrounding States, and United States: November 2022 and 2023

	During November					
State	2022	2023	Percent of previous year			
	(1,000 chicks)	(1,000 chicks)	(percent)			
Alabama Arkansas Louisiana Mississippi Missouri Oklahoma Texas	116,314 82,855 11,705 57,159 32,366 23,930 62,247	110,467 78,432 11,055 56,583 29,719 21,921 60,322	95 95 94 99 92 92 97			
United States	809,629	787,572	97			