

United States Department of Agriculture National Agricultural Statistics Service

Arkansas Chickens and Eggs

Released: September 22, 2023



Delta Region - Arkansas Field Office

10800 Financial Centre Parkway, Suite 110, Little Rock, Arkansas 72211 (501) 228-9926 · (855) 270-2705 FAX · www.nass.usda.gov

Cooperating with the Arkansas Department of Agriculture

This report contains the results from the **Monthly Chicken and Egg Report**. These data are also posted on our web site at https://www.nass.usda.gov/ar and in a more detailed report at https://www.nass.usda.gov. Thanks to all who responded to this survey.

August Egg Production Up 2 Percent from Last Year

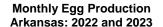
Egg production in Arkansas totaled 339 million eggs during August 2023, up 1 percent from the previous month and up 2 percent from August 2022. The number of layers during August 2023 averaged 15.7 million, up 1 percent from the previous month and up 3 percent from this time last year. Egg production per 100 layers averaged 2,166 eggs, up slightly from the previous month but down slightly from a year ago.

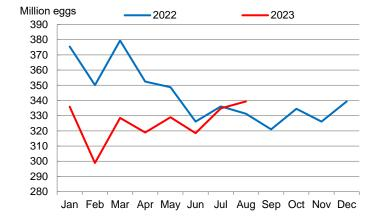
United States egg production totaled 9.38 billion during August 2023, up 2 percent from last year. The average number of layers during August 2023 totaled 384 million, up 3 percent from last year. August egg production per 100 layers was 2,440 eggs, down slightly from August 2022.

Broiler-Type Chicks Hatched Down 3 Percent

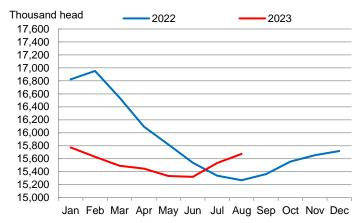
Broiler-type chicks hatched in Arkansas during August 2023 totaled 86.1 million, down 3 percent from August 2022.

Broiler-type chicks hatched in United States during August 2023 totaled 852 million, down 2 percent from August 2022.





Average Layers During the Month Arkansas: 2022 and 2023



Layers on Hand and Eggs Produced - Arkansas, Surrounding States, and United States: During August 2022 and 2023

State	All layers		Eggs per 100 for all layers		Total egg production		Total egg production by dozen	
	2022	2023	2022	2023	2022	2023	2022	2023
	(1,000 layers)	(1,000 layers)	(eggs)	(eggs)	(million eggs)	million eggs)	(1,000 dozen eggs)	(1,000 dozen eggs)
Alabama	11,697 15,268 5,696 13,360 2,406 23,076	11,836 15,673 5,559 13,380 2,375 23,215	1,922 2,170 2,152 2,567 2,045 2,415	1,882 2,166 2,130 2,575 1,987 2,326	224.8 331.3 122.6 343.0 49.2 557.3	222.7 339.4 118.4 344.6 47.2 540.0	18,733.3 27,608.3 10,216.6 28,583.3 4,100.0 46,441.7	18,558.4 28,283.3 9,866.6 28,716.6 3,933.3 45,000.0
United States	373,915	384,496	2,449	2,440	9,158.4	9,380.9	763,199.6	781,741.2

Broiler-Type Chicks Hatched - Arkansas, Surrounding States, and United States: August 2022 and 2023

	During August					
State	2022	2023	Percent of previous year			
	(1,000 chicks)	(1,000 chicks)	(percent)			
Alabama Arkansas Louisiana Mississippi Missouri Oklahoma Texas	124,561 88,722 12,296 60,954 34,739 25,822 65,664	122,739 86,109 11,202 62,460 34,372 25,622 65,718	99 97 91 102 99 99			
United States	865,459	852,301	98			