

United States Department of Agriculture National Agricultural Statistics Service

Arkansas Chickens and Eggs

Released: May 19, 2023



Delta Region - Arkansas Field Office

10800 Financial Centre Parkway, Suite 110, Little Rock, Arkansas 72211 (501) 228-9926 · (855) 270-2705 FAX · www.nass.usda.gov

Cooperating with the University of Arkansas – Division of Agriculture

This report contains the results from the **Monthly Chicken and Egg Report**. These data are also posted on our web site at https://www.nass.usda.gov/ar and in a more detailed report at https://www.nass.usda.gov. Thanks to all who responded to this survey.

April Egg Production Down 10 Percent from Last Year

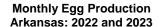
Egg production in Arkansas totaled 319 million eggs during April 2023, down 3 percent from the previous month and down 10 percent from April 2022. The number of layers during April 2023 averaged 15.4 million, down slightly from the previous month and down 4 percent from this time last year. Egg production per 100 layers averaged 2,063 eggs, down 3 percent from the previous month and down 6 percent from a year ago.

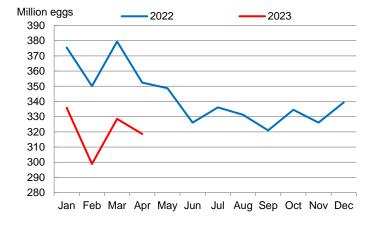
United States egg production totaled 9.01 billion during April 2023, up 1 percent from last year. The average number of layers during April 2023 totaled 386 million, up 4 percent from last year. April egg production per 100 layers was 2,336 eggs, down 2 percent from April 2022.

Broiler-Type Chicks Hatched Up Slightly

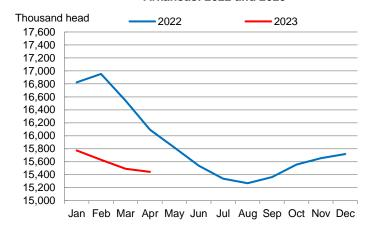
Broiler-type chicks hatched in Arkansas during April 2023 totaled 84.1 million, up slightly from April 2022.

Broiler-type chicks hatched in United States during April 2023 totaled 819 million, down slightly from April 2022.





Average Layers During the Month Arkansas: 2022 and 2023



Layers on Hand and Eggs Produced - Arkansas, Surrounding States, and United States: During April 2022 and 2023

State	All layers		Eggs per 100 for all layers		Total egg production		Total egg production by dozen	
	2022	2023	2022	2023	2022	2023	2022	2023
	(1,000 layers)	(1,000 layers)	(eggs)	(eggs)	(million eggs)	million eggs)	(1,000 dozen eggs)	(1,000 dozen eggs)
Alabama	11,297 16,093 5,841 13,541 2,282 23,467	12,426 15,443 5,590 13,732 2,432 23,650	1,921 2,190 2,053 2,483 2,011 2,357	1,807 2,063 2,047 2,417 1,879 2,226	217.0 352.5 119.9 336.2 45.9 553.1	224.5 318.6 114.4 331.9 45.7 526.4	18,083.3 29,375.0 9,991.6 28,016.7 3,825.0 46,091.8	18,708.3 26,550.0 9,533.3 27,658.3 3,808.3 43,866.7
United States	372,228	385,597	2,390	2,336	8,894.6	9,008.2	741,217.4	750,683.2

Broiler-Type Chicks Hatched - Arkansas, Surrounding States, and United States: April 2022 and 2023

	During April					
State	2022	2023	Percent of previous year			
	(1,000 chicks)	(1,000 chicks)	(percent)			
Alabama	119,511	119,071	100			
Arkansas Louisiana	84,049 10,978	84,063 11,776	100 107			
Mississippi	58,753	58,392	99			
Missouri Oklahoma	33,510 25,599	33,113 24,302	99 95			
Texas	64,365	62,393	97			
United States	821,935	818,973	100			