

United States Department of Agriculture National Agricultural Statistics Service

Arkansas Chickens and Eggs

Released: February 27, 2023



Delta Region - Arkansas Field Office

10800 Financial Centre Parkway, Suite 110, Little Rock, Arkansas 72211 (501) 228-9926 · (855) 270-2705 FAX · www.nass.usda.gov

Cooperating with the University of Arkansas – Division of Agriculture

This report contains the results from the **Monthly Chicken and Egg Report**. These data are also posted on our web site at https://www.nass.usda.gov/ar and in a more detailed report at https://www.nass.usda.gov. Thanks to all who responded to this survey.

January Egg Production Down 10 Percent from Last Year

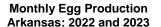
Egg production in Arkansas totaled 338 million eggs during January 2023, down slightly from the previous month and down 10 percent from January 2022. The number of layers during January 2023 averaged 15.8 million, up slightly from the previous month but down 6 percent from this time last year. Egg production per 100 layers averaged 2,144 eggs, down 1 percent from the previous month and down 4 percent from a year ago.

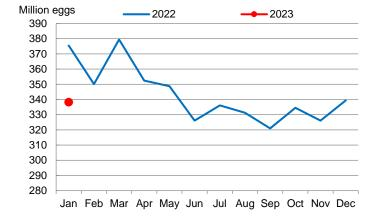
United States egg production totaled 9.06 billion during January 2023, down 6 percent from last year. The average number of layers during January 2023 totaled 375 million, down 5 percent from last year. January egg production per 100 layers was 2,413 eggs, down 2 percent from January 2022.

Broiler-Type Chicks Hatched Down 2 Percent

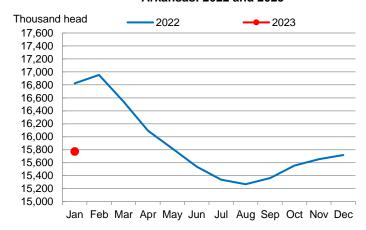
Broiler-type chicks hatched in Arkansas during January 2023 totaled 86.1 million, down 2 percent from January 2022.

Broiler-type chicks hatched in United States during January 2023 totaled 847 million, up 1 percent from January 2022.





Average Layers During the Month Arkansas: 2022 and 2023



Layers on Hand and Eggs Produced - Arkansas, Surrounding States, and United States: During January 2022 and 2023

State	All layers		Eggs per 100 for all layers		Total egg production		Total egg production by dozen	
	2022	2023	2022	2023	2022	2023	2022	2023
	(1,000 layers)	(1,000 layers)	(eggs)	(eggs)	(million eggs)	million eggs)	(1,000 dozen eggs)	(1,000 dozen eggs)
Alabama	10,748 16,823 5,566 13,589 2,443 23,426	11,533 15,773 5,358 13,683 2,483 23,454	1,953 2,232 2,161 2,513 1,993 2,453	1,903 2,144 2,156 2,566 2,034 2,369	209.9 375.5 120.3 341.5 48.7 574.6	219.5 338.2 115.5 351.1 50.5 555.6	17,491.6 31,291.6 10,024.9 28,458.4 4,058.4 47,883.3	18,291.6 28,183.3 9,625.0 29,258.4 4,208.3 46,300.1
United States	394,962	375,316	2,450	2,413	9,677.0	9,058.0	806,416.2	754,833.1

Broiler-Type Chicks Hatched - Arkansas, Surrounding States, and United States: January 2022 and 2023

	During January					
State	2022	2023	Percent of previous year			
	(1,000 chicks)	(1,000 chicks)	(percent)			
Alabama Arkansas Louisiana Mississippi Missouri Oklahoma Texas	120,964 88,266 11,006 59,885 33,912 26,627 64,600	124,296 86,139 11,303 59,237 35,086 25,337 63,569	103 98 103 99 103 95 98			
United States	839,265	847,268	101			