

### **United States Department of Agriculture National Agricultural Statistics Service**

# Arkansas Chickens and Eggs

Released: September 21, 2022



#### Delta Region - Arkansas Field Office

10800 Financial Centre Parkway, Suite 110, Little Rock, Arkansas 72211 (501) 228-9926 · (855) 270-2705 FAX · www.nass.usda.gov Cooperating with the University of Arkansas – Division of Agriculture

This report contains the results from the **Monthly Chicken and Egg Report**. These data are also posted on our web site at https://www.nass.usda.gov/ar and in a more detailed report at https://www.nass.usda.gov. Thanks to all who responded to this survey.

## August Egg Production Down 6 Percent from Last Year

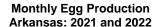
Egg production in Arkansas totaled 332 million eggs during August 2022, down 1 percent from the previous month and down 6 percent from August 2021. The number of layers during August 2022 averaged 15.3 million, up slightly from the previous month but down 8 percent from this time last year. Egg production per 100 layers averaged 2,171 eggs, down 1 percent from the previous month but up 2 percent from a year ago.

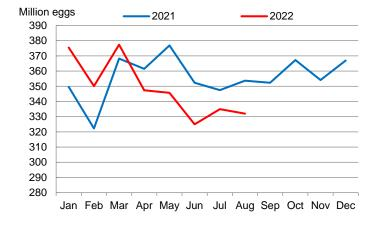
United States egg production totaled 9.10 billion during August 2022, down 2 percent from last year. The average number of layers during August 2022 totaled 371 million, down 3 percent from last year. August egg production per 100 layers was 2,450 eggs, up 2 percent from August 2021.

### **Broiler-Type Chicks Hatched Up 3 Percent**

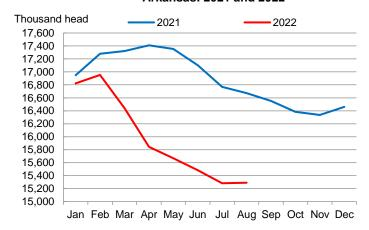
Broiler-type chicks hatched in Arkansas during August 2022 totaled 88.8 million, up 3 percent from August 2021.

Broiler-type chicks hatched in United States during August 2022 totaled 865 million, up 3 percent from August 2021.





#### Average Layers During the Month Arkansas: 2021 and 2022



Layers on Hand and Eggs Produced - Arkansas, Surrounding States, and United States: During August 2021 and 2022

State	All layers		Eggs per 100 for all layers		Total egg production		Total egg production by dozen	
	2021	2022	2021	2022	2021	2022	2021	2022
	(1,000 layers)	(1,000 layers)	(eggs)	(eggs)	(million eggs)	million eggs)	(1,000 dozen eggs)	(1,000 dozen eggs)
Alabama	10,556 16,673 5,323 13,309 2,546 22,569	11,697 15,292 5,679 13,241 2,412 23,076	1,939 2,121 2,170 2,513 1,834 2,351	1,919 2,171 2,143 2,566 2,044 2,417	204.7 353.7 115.5 334.4 46.7 530.5	224.5 332.0 121.7 339.7 49.3 557.8	17,058.3 29,475.0 9,625.0 27,866.7 3,891.7 44,208.3	18,708.3 27,666.7 10,141.6 28,308.3 4,108.3 46,483.3
United States	384,693	371,285	2,413	2,450	9,284.5	9,097.4	773,708.2	758,116.2

Broiler-Type Chicks Hatched - Arkansas, Surrounding States, and United States: August 2021 and 2022

	During August					
State	2021	2022	Percent of previous year			
	(1,000 chicks)	(1,000 chicks)	(percent)			
Alabama Arkansas Louisiana Mississippi Missouri Oklahoma Texas	119,009 86,522 11,258 62,584 33,604 23,864 62,862	124,242 88,761 12,296 60,861 34,739 25,822 65,664	104 103 109 97 103 108 104			
United States	840,314	865,105	103			