

United States Department of Agriculture National Agricultural Statistics Service

Arkansas Chickens and Eggs

Released: March 21, 2022



Delta Region - Arkansas Field Office

10800 Financial Centre Parkway, Suite 110, Little Rock, Arkansas 72211 (501) 228-9926 · (855) 270-2705 FAX · www.nass.usda.gov

Cooperating with the University of Arkansas – Division of Agriculture

This report contains the results from the **Monthly Chicken and Egg Report**. These data are also posted on our web site at https://www.nass.usda.gov/ar and in a more detailed report at https://www.nass.usda.gov. Thanks to all who responded to this survey.

February Egg Production Up 7 Percent from Last Year

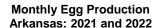
Egg production in Arkansas totaled 345 million eggs during February 2022, down 8 percent from the previous month but up 7 percent from February 2021. The number of layers during February 2022 averaged 17.0 million, up 1 percent from the previous month but down 2 percent from this time last year. Egg production per 100 layers averaged 2,037 eggs, down 9 percent from the previous month but up 9 percent from a year ago.

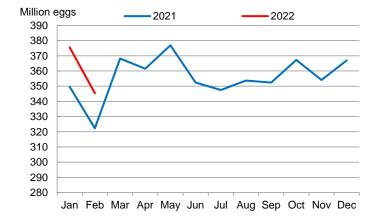
United States egg production totaled 8.58 billion during February 2022, up slightly from last year. The average number of layers during February 2022 totaled 390 million, down 1 percent from last year. February egg production per 100 layers was 2,202 eggs, up 2 percent from February 2021.

Broiler-Type Chicks Hatched Up 1 Percent

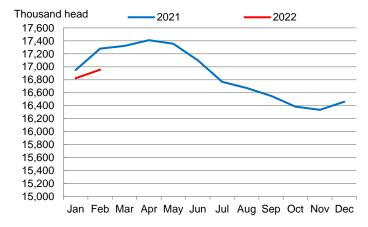
Broiler-type chicks hatched in Arkansas during February 2022 totaled 78.8 million, up 1 percent from February 2021.

Broiler-type chicks hatched in United States during February 2022 totaled 759 million, down slightly from February 2021.





Average Layers During the Month Arkansas: 2021 and 2022



Layers on Hand and Eggs Produced - Arkansas, Surrounding States, and United States: During February 2021 and 2022

State	All layers		Eggs per 100 for all layers		Total egg production		Total egg production by dozen	
	2021	2022	2021	2022	2021	2022	2021	2022
	(1,000 layers)	(1,000 layers)	(eggs)	(eggs)	(million eggs)	million eggs)	(1,000 dozen eggs)	(1,000 dozen eggs)
Alabama	10,342 17,280 5,620 13,906 2,569 23,389	10,901 16,955 5,521 13,480 2,408 23,637	1,734 1,865 1,923 2,224 1,818 2,096	1,765 2,037 1,965 2,291 1,786 2,156	179.3 322.3 108.1 309.2 46.7 490.3	192.4 345.4 108.5 308.8 43.0 509.5	14,941.7 26,858.4 9,008.4 25,766.6 3,891.7 40,858.4	16,033.3 28,783.4 9,041.6 25,733.3 3,583.3 42,458.3
United States	394,594	389,678	2,165	2,202	8,542.1	8,582.0	711,842.5	715,167.1

Broiler-Type Chicks Hatched - Arkansas, Surrounding States, and United States: February 2021 and 2022

	During February					
State	2021	2022	Percent of previous year			
	(1,000 chicks)	(1,000 chicks)	(percent)			
Alabama	109,307	109,644	100			
Arkansas	78,178	78,788	101			
Louisiana	10,698	10,140	95			
Mississippi	55,848	54,247	97			
Missouri	30,014	30,774	103			
Oklahoma	21,852	23,333	107			
Texas	58,053	59,127	102			
United States	759,210	758,889	100			