

United States Department of Agriculture National Agricultural Statistics Service

Arkansas Crop Production

Released: January 12, 2022



Delta Region - Arkansas Field Office

10800 Financial Centre Parkway, Suite 110, Little Rock, Arkansas 72211 (501) 228-9926 · (855) 270-2705 FAX · www.nass.usda.gov Cooperating with the University of Arkansas – Division of Agriculture

This report contains the results from the 2021 December Agricultural Survey. These data are also posted on our web site at https://www.nass.usda.gov/ar and in a more detailed report at https://www.nass.usda.gov. Thanks to all who responded to this survey.

Corn Yield Unchanged but Production Up from 2020 Cotton Yield Up but Production Down from 2020 Rice Yield Up but Production Down from 2020 Soybean Yield Down but Production Up from 2020

Arkansas **corn** area harvested is 830,000, up 37 percent from 2020. The average yield is estimated at 184 bushels per acre, unchanged from last year. Production totaled 153 million bushels, up 37 percent from 2020.

Upland cotton harvested acres is 475,000, down 9 percent from 2020. The yield is expected to average 1,263 pounds per harvested acre, up 84 pounds from last year. Production is estimated at 1.25 million bales, down 2 percent from 2020.

All hay harvested is 1.18 million acres, down 7 percent from 2020. The average yield is estimated at 2.20 tons per acre, up 0.10 ton from last year. Production totaled 2.61 million tons, down 3 percent from 2020.

Area harvested for peanuts is 35,000 acres, down 8 percent from 2020. The average yield is estimated at 5,000 pounds per acre, up 200 pounds from last year. Production totaled 175 million pounds, down 4 percent from 2020.

All rice acres harvested is 1.19 million acres, down 17 percent from 2020. The all rice yield for is estimated at 7,630 pounds per acre, up 130 pounds from last year. Production totaled 91.1 million hundredweight, down 16 percent from 2020.

Soybean area harvested is 3.01 million acres, up 8 percent from 2020. The average yield is estimated at 51 bushels per acre, down 0.5 bushel from last year. Production totaled 154 million bushels, up 6 percent from 2020.

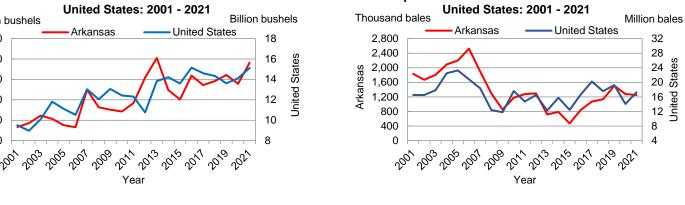
Area seeded to winter wheat for 2022 is forecasted down 19 percent from the previous year to 170,000 acres.

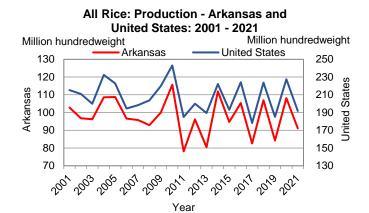
Principal Crops Area Harvested, Yield, and Production - Arkansas and United States: 2020 and 2021

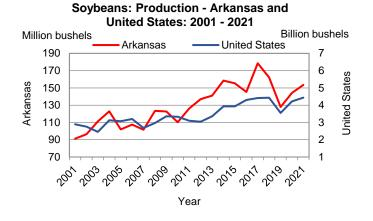
Crop	Unit	Area harvested		Yield		Production	
		2020	2021	2020	2021	2020	2021
Arkansas		(1,000 acres)	(1,000 acres)	(per acre)	(per acre)	(1,000 units)	(1,000 units)
Corn for grain	bushels	605.0	830.0	184.00	184.00	111,320	152,720
Corn for silage	tons	6.0	5.0	15.00	20.00	90	100
Cotton, upland	1	520.0	475.0	1,179.00	1,263.00	1,277	1,250
Hay, all	tons	1,273.0	1,183.0	2.10	2.20	2,677	2,606
Alfalfa	tons	3.0	3.0	3.30	3.30	10	10
Other	tons	1,270.0	1,180.0	2.10	2.20	2,667	2,596
Peanuts	pounds	38.0	35.0	4,800.00	5,000.00	182,400	175,000
Rice, all	. 2	1,441.0	1,194.0	7,500.00	7,630.00	108,107	91,136
Long grain	2	1,315.0	1,085.0	7,530.00	7,660.00	99,020	83,111
Medium grain	2	125.0	108.0	7,220.00	7,380.00	9,025	7,970
Short grain	2	1.0	1.0	6,200.00	5,500.00	62	55
Soybeans for beans	bushels	2,800.0	3,010.0	51.50	51.00	144,200	153,510
United States		(1,000 acres)	(1,000 acres)	(per acre)	(per acre)	(1,000 units)	(1,000 units)
Corn for grain	bushels	82,313.0	85,388.0	171.40	177.00	14,111,449	15,115,170
Corn for silage	tons	6,711.0	6,481.0	20.50	20.10	137,675	130,317
Cotton, upland	1	8,080.5	9,844.5	835.00	841.00	14,061	17,257
Hay, all	tons	52,238.0	50,736.0	2.43	2.37	126,812	120,196
Alfalfa	tons	16,230.0	15,246.0	3.27	3.23	53,067	49,245
Other	tons	36,008.0	35,490.0	2.05	2.00	73,745	70,951
Peanuts	pounds	1,615.2	1,545.0	3,813.00	4,135.00	6,158,350	6,389,300
Rice, all	. 2	2,986.0	2,488.0	7,619.00	7,709.00	227,514	191,796
Long grain	2	2,301.0	1,936.0	7,422.00	7,471.00	170,784	144,639
Medium grain	2	644.0	516.0	8,373.00	8,623.00	53,920	44,494
Short grain	2	41.0	36.0	6,854.00	7,397.00	2,810	2,663
Soybeans for beans	bushels	82,603.0	86,332.0	51.00	51.40	4,216,302	4,435,232

¹ Cotton yield in pounds per acre, production in 480 pound bales.

Corn: Production - Arkansas and United States: 2001 - 2021 Billion bushels Million bushels United States Arkansas 200 18 160 16 Arkansas 120 14 12 80 40 10 0 8





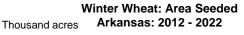


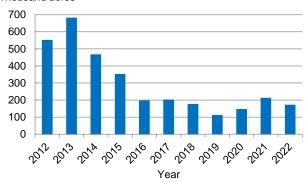
Upland Cotton: Production - Arkansas and

Winter Wheat: Area Seeded - Selected States and United States: 2021 and 2022

State	2021	2022 ¹	Percent of previous year	
	(1,000 acres)	(1,000 acres)	(percent)	
Alabama	175	165	94	
Arkansas	210	170	81	
Mississippi	95	90	95	
Missouri	640	880	138	
Oklahoma	4,400	4,400	100	
Tennessee	400	380	95	
Texas	5,500	5,600	102	
United States	33,648	34,397	102	

¹ Forecasted as of December 1, 2021.





Selected States and United States: December 1, 2020 and 2021

may Stocks On Farms - Select		1, 2020		
State	2020	2021	Percent of previous year (percent)	
	(1,000 tons)	(1,000 tons)		
Alabama	1,800	1,550	86	
Arkansas	1,800	1,700	94	
Louisiana	660	640	97	
Mississippi	1,050	1,000	95	
Missouri	6,000	5,700	95	
Oklahoma	4,100	4,260	104	
Tennessee	2,930	3,000	102	
Texas	6,400	8,200	128	
United States	84,020	79,016	94	