AGRICULTURAL SURVEY - DECEMBER 1, 2021

OMB No.0535-0213 Approval Expires: 4/30/2024 Project Code: 127 Survey ID: 2723 Version 5



United States Department of Agriculture



NATIONAL AGRICULTURAL STATISTICS SERVICE

USDA/NASS - Arkansas

Delta Region 10800 Financial Centre Parkway, #110 Little Rock, AR 72211 Phone: 1-800-327-2970 Fax: 1-855-270-2705 E-mail: NASSRFODLR@usda.gov

Please make corrections to name, address, and ZIP Code, if necessary.

The information you provide will be used for statistical purposes only. Your response will be kept confidential and any person who willfully discloses ANY identifiable information about you or your operation is subject to a jail term, a fine, or both. This survey is conducted in accordance with the Confidential Information Protection and Statistical Efficiency Act of 2018, Title III of Pub. L. No. 115-435, codified in 44 U.S.C. Ch. 35 and other applicable Federal laws. For more information on how we protect your information please visit: https://www.nass.usda.gov/confidentiality. Response is voluntary.

According to the Paperwork Reduction Act of 1995, an agency may not conduct or sponsor, and a person is not required to respond to a collection of information unless it displays a valid OMB control number. The valid OMB number is 0535-0213. The time required to complete this information collection is estimated to average 20 minutes per response, including the time for reviewing instructions, searching existing data sources, gathering and maintaining the data needed, and completing and reviewing the collection of information.

Office	FIPS	POID	Tract	Subtr.
Use				
Only				

1. Please verify name and mailing address of this operation. Make corrections (INCLUDE the correct operation name) on the label and continue.

- 2. Please answer the following question(s) for the total acres you (name on label) operate.
 - a. Did you grow any crops or cut hay in 2021?..... Yes Go to Item 3. No Continue
 b. Is any of the land in this operation cropland?..... Yes Go to Item 3. No Continue (INCLUDE idle cropland and cropland in government programs such as CRP, etc.)

C.	On December 1, did you have any whole grains, oilseeds, or hay stored on this operation?	Yes - Go to Item 3.	No - Continue
d.	Do you have facilities for storing whole grains or oilseeds?	Yes - Go to Item 3.	🔲 No - Continue

e.	Do you own or raise any livestock, poultry, or bees?		Yes -	Go	to Iter	n 3.	🗌 No	- Con	tinue	!
f.	On December 1, did this operation have more than 99 acres of	_		-		_		-		

 3. Are the day-to-day decisions for this operation made by on partners? (Check one) One individual - Go to Section 1 on Page 3 A hired manager - Go to Section 1 on Page 3 	e individual, a hired manager, or	For Office Use Only JUNE 1
Partners - Continue		9930
 How many partners are involved in the day-to-day decision including the partner named on the front page and listed be 	s of this operation,	nber
Do not include landlords and tenants as partners		
 Please identify the other person(s) in this partnership, ther (Verify partners' names and make necessary corrections if 		
Check if verified	Check if verified	
Name:	Name:	
Address:	Address:	
City: State: Zip:	City: State	e: Zip:
Phone: ()	Phone: ()	check if cell phone
Did this partner also operate land individually on June 1, 2021?	Did this partner also operate land indiv	vidually on June 1, 2021?
Yes No	Yes [] No
Check if verified	Check if verified	
Name:	Name:	
Address:	Address:	
City: State: Zip:	City: State	
Phone: ()	Phone: ()	check if cell phone
Did this partner also operate land individually on June 1, 2021?	Did this partner also operate land indiv	vidually on June 1, 2021?
🗌 Yes 🗌 No	Yes [] No

For Office Use Only	Fo
Stratum 9922	9923
Ind. Op.	
9924	9924

	For Office Use Only	
		99
	Ind. Op. 9924	99

	For Office Use Only
	Stratum
9928	
	Ind. Op.
9924	

Sec	tion 1 - Acres Opera	ated					A
Plea	Please report total acres operated under this land arrangement.						
1. On December 1, how many acres did this operation:						Acres	
â	a. Own?					+	901
ł	 Rent or Lease from others or use Rent Free? (EXCLUDE land used on an animal unit month (AUM) basis, Bureau of Land Management (BLM) and Forest Service land.) 					902	
(. Rent to others?					-	905
2. (2. Calculate item 1a + 1b - 1c. Then the total acres operated on December 1 was:				=	900	
é		the farmstead, all cropland, woo overnment program land?	dland, pa	astu	ıreland,		
	Yes - Contin	ue		No	- Make corrections,	then continue	
The	remaining questions	in this survey refer to the total ac	res ope	rate	ed (item 2).		
		erated, how many acres are cons cropland used for pasture and cro					802
	· · · · · · · · · · · · · · · · · · ·	the lange to be formed					
4. I	4. In what state and county was the largest value of your agricultural products raised or produced?				produced?	OFFICE USE	
	State	Principal County Name			Number of Acres In Principal County		0060
				Ī	0056		0055

4

Section 2 - Crops

Now I would like to ask about crops grown during the 2021 crop year.

- Please report for all land you operate, including land you rent from others. ٠
- If harvest is not complete, make your best estimate of acres and total production. ٠
- Report crops grown for any purpose for the 2021 crop year, ٠
- even if the crop has been grazed off, plowed under, or abandoned.
- EXCLUDE prevented planted acreage (originally intended crop that was unable to be planted). ٠
- Acres for all other purposes: Acres of the crop used for hay, pasture, cover crop, abandoned, etc. ٠
- 1. Corn: (EXCLUDE popcorn and sweet corn.)

Corn: (EXCLUDE popcorn and sweet corn.)				
a.	Acres planted for all purposes?	Acres	530	
b.	Acres harvested and to be harvested for grain? (EXCLUDE seed corn.)	Acres	400	
C.	Total grain production? (EXCLUDE seed corn.) OR	Bushels	401	
d.	Yield per acre of grain harvested? (EXCLUDE seed corn.)	Bu/Ac	704	
e.	Acres harvested and to be harvested for seed corn?	Acres	398	
f.	Total seed corn production? (Report actual total production. Do not report the settlement account bushels.)		399	
	OR	Bushels		
g.	Yield per acre harvested for seed corn? (Report the actual yield per acre. Do not report the payment yield.)		391	
		Bu/Ac	070	
h.	Acres cut for silage?	Acres	373	
i.	Total silage production? OR	Tons	376	
j.	Yield per acre of silage cut?	Tons/Ac	393 •	
k.	Acres of corn for all other purposes?	Acres	379	

Section 2 - Crops (Continued)

2.	Soybeans:		Soybeans
	a. Acres planted for all purposes?	. Acres	600
	b. Acres harvested and to be harvested for beans or seed?	. Acres	763
	c. Total soybean production for beans and seed?OR	Bushels	227
	d. Yield per acre of soybeans harvested for beans or seed?	Bu/Ac	764
	e. Acres of soybeans for all other purposes?	. Acres	236

3.	Up	land Cotton: (Report net acres if rows were skipped.)		Upland Cotton
	a.	Acres planted?	Acres	524
	b.	Acres harvested and to be harvested?	Acres	668
	C.	Total production? OR	Bales	336
	d.	Yield of lint per acre?	Lbs/Ac	348
	_			
4.	Pea	anuts:		Peanuts
	a.	Acres planted for all purposes?	Acres	690
	b.	Acres harvested and to be harvested for nuts?	Acres	329
	C.	Total production? OR	Pounds	727
				447
	d.	Yield per acre?	Lbs/Ac	447

Se	ctio	n 2 - Crops (Continued)			5
Ric	ce - I	Report separately by length of grain			
5.	Lor	ng Grain Rice:			Rice
	a.	Acres planted?		Acres	605
	b.	Acres harvested and to be harvested?		Acres	439
	C.	Total production? (INCLUDE second cutting.) OR		Bushels	443
	d.	Yield per acre?		Bu/Ac	567
					Code
	e.	Was production (or yield) reported in green weight or dry weight?	Check One	 ☐ 1 = Green weight ☐ 3 = Dry weight 	587
6.	Me	dium Grain Rice:			Rice
	a.	Acres planted?		Acres	604
	b.	Acres harvested and to be harvested?		Acres	438
	C.	Total production? (INCLUDE second cutting.) OR		Bushels	442
	d.	Yield per acre?		Bu/Ac	566
					Code
	e.	Was production (or yield) reported in green weight or dry weight?	Check One	 ☐ 1 = Green weight ☐ 3 = Dry weight 	586
	f.	What variety of medium grain rice was planted?			
7.	Sh	ort Grain Rice:			Rice
	a.	Acres planted?		Acres	603
	b.	Acres harvested and to be harvested?		Acres	437
	C.	Total production? (INCLUDE second cutting.) OR		Bushels	441
	d.	Yield per acre?		Bu/Ac	565
					Code
	e.	Was production (or yield) reported in green weight or dry weight?	Check One	 ☐ 1 = Green weight ☐ 3 = Dry weight 	585
	f.	What variety of short grain rice was planted?	· · · · · · · · · · · · · · · · · · ·		

Section 2 - Crops (Continued)

Instructions for Dry Hay Crops:

- Report by type of hay
- Report all dry hay harvested during 2021
- INCLUDE acres cut for dry hay that are enrolled in government programs (For example: Conservation Reserve Program (CRP))
- INCLUDE pasture cut for dry hay
- Count each acre only once, regardless of the number of cuttings or different uses •
- Report the total production from all cuttings for dry hay, including the dry weight of any dehydrated hay

7

- EXCLUDE, from dry hay, acres cut only for straw, baleage, haylage, or greenchop
- 8. Alfalfa and Alfalfa Mixtures:
 - a. How many acres of alfalfa and alfalfa mixtures were cut for dry hay?

Report quantity harvested in one of the following ways: total production, or yield, or bales.

- 344 b. What was the total production of dry hay from all cuttings?..... Tons OR
- c. Yield per acre of dry hay?.... Tons/Ac

OR

d. Total bales of dry hay

Average weight Number per bale harvested from all cuttings? of bales (Pounds) 081 080 **Total Production** 082 083 or Bales per Acre

9. Small Grain Hay: (INCLUDE wheat, barley, oats and rye. EXCLUDE ryegrass and straw.)

a. How many acres of small grain were cut for dry hay?.....

Report quantity harvested in one of the following ways: total production, or yield, or bales.


- b. What was the total production of dry hay from all cuttings?..... OR
- Yield per acre of dry hay?..... C.


OR

d. Total bales of dry hay harvested from all cuttings?

	Number of bales	Average weight per bale (Pounds)
Total Production	084	085
or Bales per Acre	086	087

Small Grain Hay 656 Acres





Section 2 - Crops (Continued)

- 10. Other Types of Hay: (INCLUDE fescue, Bermuda grass, ryegrass, small grain mixtures, perennial peanut hay, other grasses, and other tame and wild hay.)
 - a. How many acres of all other hay were cut for dry hay?..... Acres

Report quantity harvested in one of the following ways: total production, or yield, or bales.

- b. What was the total production of dry hay from all cuttings?..... OR
- c. Yield per acre of dry hay?....

OR

 d. Total bales of dry hay harvested from all cuttings? 		Number of bales	Average weight per bale (Pounds)
	Total Production	088	089
	or Bales per Acre	090	091


Hay Stocks:					Dry Hay Stored
11. How many tons of dry hay were on hand December 1?	or stored on the	total acres operated o	n	Tons	075
or Number of bales:	092	Average weight per bale (Pounds)	093		
Alfalfa Seedings:					Acres Seeded
12. How many acres of new alfalfa or alfalfa mixtures were seeded in 2021? (INCLUDE mixed with a nurse crop, other forage, or direct seedings.) Acres					
Small Grains and Oilseeds for the 2022 Ci	op Year				5
13. How many acres of the following small grains and oilseeds have been planted or will be planted for all purposes, including cover crop, for the 2022 crop year?					Acres Planted
a. Winter Wheat, including cover crop?.				Acres	836

For Office Use Only: Completion Code for Crops in This Section		
 1 – Incomplete, has crops listed above 2 – Incomplete, presence of crops listed above is unknown 	138	
 2 – Incomplete, presence of crops listed above is unknown 3 – Valid Zero 		

Other Hay

5

654



Section 3 - Storage Capacity and Crops Stored On This O	perati	on		
			None	Capacity
. On December 1, what was the Storage Capacity of all stru used to store Whole Grains or Oilseeds on the total acres				808
Please account for whole grains and oilseeds stored Dee whether for feed, seed or sale. They may have belonged been stored under a government program (loan, farmer of (INCLUDE all whole grains on the ground or in temporary unharvested production from the 2021 crop year. EXCLU	l to you wned v stora	u or so reserv ge on	omeone else (sold or unsold), or /e, or CCC). the acres operated and	
On December 1, were any of the following crops on hand or stored on the total acres operated:	No	Yes		Amount on Har December 1
a. Whole Grain Corn?			How many bushels?	
b. Soybeans?			How many bushels?	
c. Wheat? (INCLUDE all types: Winter, Durum, and Spring)			How many bushels?	126
d. Oats?			How many bushels?	123
 Was any rice on hand or stored (sold or unsold) on the tot 	al acre	es ope	•	
1 🗌 Yes - Continue 3 🔲 No - Go to item	n 4.			
Please report rice on hand by length of grain on a dryweight pasis.	No	Yes		Amount on Hand December 1
a. Long Grain?			How many bushels?	113
b. Medium Grain?			How many bushels?	114
c. Short Grain?			How many bushels?	115
		Г	For Office Use Only: Completion	Code for Stocks
		2	 Incomplete, has stocks Incomplete, stocks presence unknown Valid Zero 	141

Se	ction 3 - Unharvested Crops		5
4.	On December 1, did you have any crops still in the field that you intend to harvest for or seed?	the 2021 crop yea	ar for either grain
1	$\Box \text{ Yes - Continue} \qquad \qquad$		
5.	Please report acres and expected yield for crops remaining to be harvested for the 2021 crop year for either grain or seed.	Acres Remaining to be harvested for Grain or Seed Acres	Expected Yield per acre Bu/Ac
	a. Soybeans?	575	594
6.	Did you include the unharvested production of crops in the (item 2) stocks on hand?		Code
1	Yes - Enter Code 1 3 No - Enter Code 3		460

Complete this section only if all questions in Item 2 on the face page are answered "No".						
1. Has the operation named on the label been sold, rented, or turned over to someone else?						
 Yes - Continue No - Go to a. Was the operator (name on label) operating a far ranch on June 1, 2021? 	ırm or	you (the operato Include growing	e used for any agric r), or anyone else ir crops, grains, row c pecialty crops, raisir	the next year? rops, oilseeds, fruits,		
□ Yes - Continue □ No - Continue		□ Yes	Don't Know	🗆 No		
 Please provide the following information for the orthat has taken over the land: What is the name and address of the new operation Name: Operator Name: Address: City: State: Zip 	tion?	the situation, the	nswer to above, wri n go to Section 5.)			
4. Was the (item 3) new operation in business before	ore June 1, 20	21?				
$_1$ \Box Yes - Go to Section 5.	3 🗆 No	- Continue				
5. Is the (item 3) operation managed?						
$_1$ \Box Yes - Go to Section 5.	3 🗆 No	- Continue				

6. Were any of the individuals associated with the (item 3) new operation operating land individually before June 1, 2021?

 $_1$ \Box Yes - Go to Section 5.

Section 4 - Change in Operator

 $_3$ \Box No - Go to Section 5.

Section 5 - Conclusion

1. Do you (the operator named on the label) make any day-to-day decisions for another farm or ranch?

1 \Box Yes - Continue 3 \Box No - Go to Item 2

- a. What is the name of the other operation(s)?
- b. Was this additional operation in business before June 1, 2021?
- $_1$ Yes Continue $_3$ No Continue

Operation Name:			
Address:			
City:	State	Zip:	
			check if cell phone
Phone: ()			

2. To receive the complete results of this survey on the release date, go to: nass.usda.gov/results

To have a brief summary emailed to you, please enter your email address.

1095	

Section 6 - Contact Information

Operation Email: (if different from above)	Operation Phone:	
9937	9936	check if cell phone
	()	

This completes the survey. Thank you for your help.

Respondent Name: Respondent Phone: (if different from above)						
9912	9911	check if cell phone	9910	MM	DD	YY
	()		Date:			

Response		Respondent		Mode		Enum.	Eval.	Change	Office Use for POID			ID
1-Comp 2-R 3-Inac 4-Office Hold 5-R Est 6-InacEst	9901	1-Op/Mgr 2-Sp 3-Acct/Bkpr 4-Partner 9-Oth	9902	1-PASI (Mail) 2-PATI (Tel) 3-PAPI (Face- to-Face) 6-Email 7-Fax	9903	9998	9900	9985	9989 Optional Use			
7-Off HoldEst				19-Other					9907	9908	9906	9916
S/E Name:	•	•	•	•			•	•	•	•	•	•