

April Crop Production

Agricultural Statistics Board Briefing

Lance Honig, Chief Crops Branch



Data Sources



Field Surveys	Objective Measurement Florida Citrus	778 Groves	March 18-25	
	Row Count Florida Citrus	70,006 Rows	March 28-29	
Operator Reported Survey	April Citrus Survey	Sample Size = 914	March 24 - April 6	
Utilization	Florida Citrus Administrative Committee			
Data	Quantity of Fruit Packed or Processed			

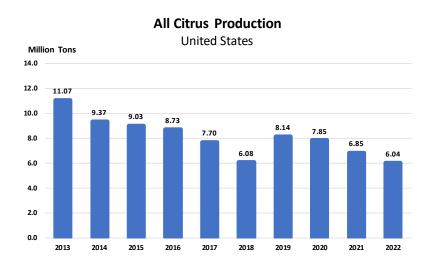


April 2022 Citrus

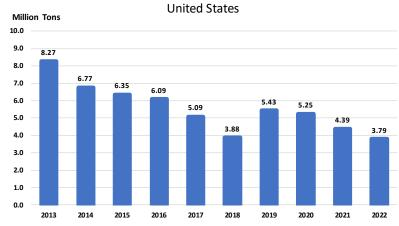


Utilized Production

	Production
	(1,000 Tons)
All Oranges	3,786
% Change from Previous Estimate	↑ 0.3
% Change from Previous Season	↓ 13.7
Non-Valencia Oranges	2,550
% Change from Previous Estimate	↑ 6.6
% Change from Previous Season	↓ 6.1
Valencia Oranges	1,236
% Change from Previous Estimate	↓ 10.6
% Change from Previous Season	↓ 26.0
Grapefruit	397
% Change from Previous Estimate	↑ 7.3
% Change from Previous Season	↓ 9.4
Lemons	980
% Change from Previous Estimate	↑ 0.4
% Change from Previous Season	↑ 17.5
Tangerines	878
% Change from Previous Estimate	NC
% Change from Previous Season	↓ 26.5









Selected Upcoming Reports



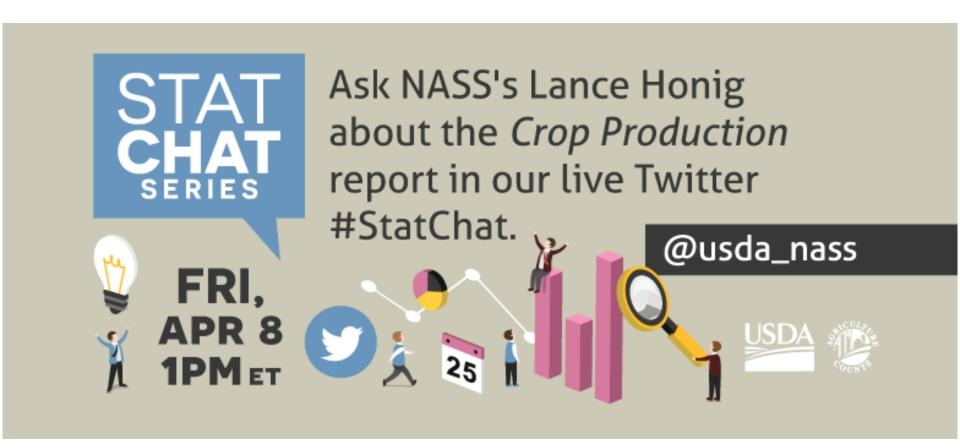
April 11	Crop Production Historical Track Records		
April 22	Cattle on Feed		
April 28	Local Foods		
April 29	Agricultural Prices		
May 2	Cotton System Fats & Oils Flour Milling - Quarterly & Annual Grain Crushings		
May 4	Noncitrus Fruits and Nuts - Annual		
May 12	Crop Production Cotton Ginnings - Annual County Estimates: Cotton County Estimates: Peanuts		

https://www.nass.usda.gov/Publications/index.php



#StatChat








USDA NASS DATA USERS' MEETING





April 19, 2022

FREE AND OPEN TO THE PUBLIC



Join Us Online or in Chicago

University of Chicago – Gleacher Center 450 North Cityfront Plaza Drive Chicago, IL 60611

For more information, please go to www.nass.usda.gov/Education and Outreach/Meeting/index.php



2022 Census of Agriculture







All Reports Available At

www.nass.usda.gov

For Questions

(202) 720-2127

(800) 727-9540

nass@usda.gov