

February Crop Production

Executive Summary

Lance Honig, Chief Crops Branch



Special Note



Temperatures fell below freezing in Florida January 28-January 30. The full impact on the citrus crops in Florida may not be fully reflected in this report. The March Crop Production report will include the next update on citrus crops.



Data Sources



Field Surveys	Objective Measurement Florida Citrus	1,564 Groves	January 10-24
	Row Count Florida Citrus	114,782 Rows	January 25-26

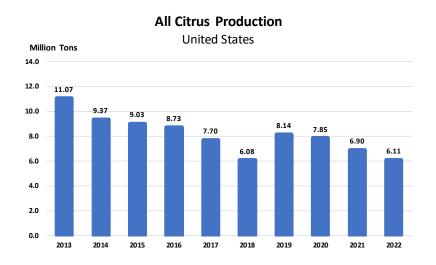
Utilization	Florida Citrus Administrative Committee
Data	Quantity of Fruit Packed or Processed



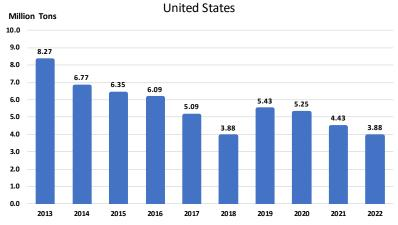
February 2022 Citrus Utilized Production



	Duaduation
	Production
	(1,000 Tons)
All Oranges	3,879
% Change from Previous Estimate	↓ 1.1
% Change from Previous Season	↓ 12.4
Non-Valencia Oranges	2,361
% Change from Previous Estimate	NC
% Change from Previous Season	↓ 12.2
Valencia Oranges	1,518
% Change from Previous Estimate	↓ 2.9
% Change from Previous Season	↓ 12.6
Grapefruit	378
% Change from Previous Estimate	NC
% Change from Previous Season	↓ 11.3
Lemons	976
% Change from Previous Estimate	NC
% Change from Previous Season	↑ 10.4
Tangerines	878
% Change from Previous Estimate	NC
% Change from Previous Season	↓ 24.7









2021 Field CropsAcreage, Yield, and Production



	Planted	Harvested	Yield	Unit	Production	Unit
	(1,000 Acres)	(1,000 Acres)	(Units per Acre)		(1,000 Units)	
Sugarcane	N/A	935	35.8	Ton	33,461	Ton
% Change from Previous Estimate	N/A	↓ 0.3	↑ 1.7		1.3	
% Change from Previous Season	N/A	↓ 1.4	↓ 6.0		↓ 7.3	



Selected Upcoming Reports



February 16	Vegetables - Annual
February 17	National Hemp Report
February 18	Farms and Land in Farms
February 24	County Estimates: Corn, Sorghum, Soybeans Crop Values
Februray 25	Cattle on Feed
February 28	Agricultural Prices
	Cotton System - Monthly & Annual
March 1	Fats and Oils - Monthly & Annual Grain Crushings - Monthly & Annual
	-
March 3	County Estimates: Rice
March 9	Cotton Ginnings Crop Production

https://www.nass.usda.gov/Publications/index.php



USDA AGRICULTURAL OUTLOOK FORUM





U.S. DEPARTMENT OF AGRICULTURE

Registration is Now Open





Agricultural Outlook Forum



Register Today

https://www.usda.gov/oce/ag-outlook-forum



#StatChat






Ask NASS's Lance Honig about the *Crop Production* report in our live Twitter #StatChat.





#StatChat







All Reports Available At

www.nass.usda.gov

For Questions

(202) 720-2127

(800) 727-9540

nass@usda.gov