



## **April Crop Production**

### **Agricultural Statistics Board Briefing**

Lance Honig, Chief Crops Branch

April 9, 2021



**Data Sources** 



Field Surveys	Objective Measurement Florida Citrus Row Count Florida Citrus	849 Groves 34,868 Rows	March 22-26 March 29-30
Operator Reported Survey	April Citrus Survey	Sample Size = 925	March 24 - April 5
Utilization Data	Florida Citrus Administrative Committee Quantity of Fruit Packed or Processed		

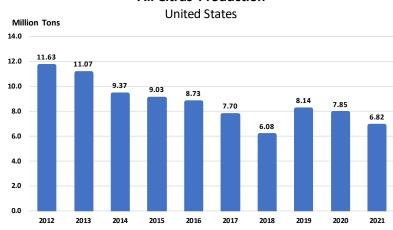


### April 2021 Citrus Utilized Production

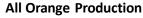


	Production
	(1,000 Tons)
All Oranges	4,452
% Change from Previous Estimate	↓ 4.1
% Change from Previous Season	↓ 15.3
Non-Valencia Oranges	2,745
% Change from Previous Estimate	↓ 0.1
% Change from Previous Season	↓ 11.9
Valencia Oranges	1,707
% Change from Previous Estimate	↓ 9.9
% Change from Previous Season	↓ 20.2
Grapefruit	447
% Change from Previous Estimate	↓ 20.7
% Change from Previous Season	↓ 21.7
Lemons	952
% Change from Previous Estimate	↓ 8.1
% Change from Previous Season	↓ 12.2
Tangerines	965
% Change from Previous Estimate	<b>↓</b> 0.5
% Change from Previous Season	<b>↑</b> 2.2

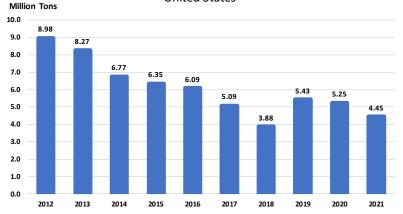
#### United States Department of Agriculture National Agricultural Statistics Service



#### All Citrus Production



United States



#### April 9, 2021



# **Selected Upcoming Reports**



April 12	Crop Production Historical Track Records	
April 23	Cattle on Feed	
April 30	Agricultural Prices	
	Cotton System Fats and Oils	
May 3	Flour Milling - Quarterly & Annual Grain Crushings	
May 6	County Estimates: Peanuts	
May 12	Cotton Ginnings - Annual Crop Production County Estimates: Cotton	

https://www.nass.usda.gov/Publications/index.php

**United States Department of Agriculture** National Agricultural Statistics Service





TO THE PUBLIC

# **USDA NASS DATA USERS' MEETING**

### DATA TODAY AND TOMORROW DON'T MISS THIS SPECIAL TWO-DAY EVENT

# PRING 2021 VIRTUAL DATA USERS MEETING

APRIL 14-15 Noon-3 p.m. ET

LEARN MORE AND REGISTER AT www.nass.usda.gov/education\_and\_outreach/meeting

April 14 and 15, 2021 12:00 – 3:00 p.m. ET

For more information and to register please go to www.nass.usda.gov/Education and Outreach/Meeting/index.php

United States Department of Agriculture National Agricultural Statistics Service

April 9, 2021





# **All Reports Available At**

www.nass.usda.gov

**For Questions** 

(202) 720-2127 (800) 727-9540 nass@usda.gov