

February Crop Production

Executive Summary

Lance Honig, Chief Crops Branch



Data Sources



Field Surveys	Objective Measurement Florida Citrus	1,613 Groves	January 11-25
	Row Count Florida Citrus	120,674 Rows	January 26-27

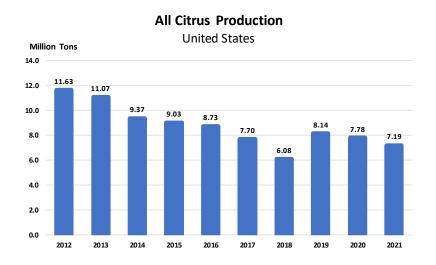
Utilization	Florida Citrus Administrative Committee	
Data	Quantity of Fruit Packed or Processed	

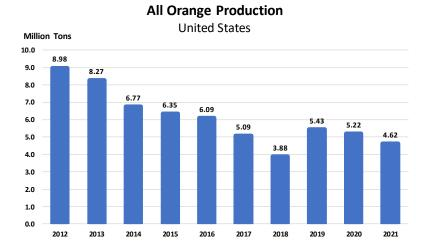


February 2021 Citrus Utilized Production



	Daniel de la contraction de la				
	Production				
	(1,000 Tons)				
All Oranges	4,624				
% Change from Previous Estimate	↑ 2.0				
% Change from Previous Season	↓ 11.4				
Non-Valencia Oranges	2,725				
% Change from Previous Estimate	↑ 3.4				
% Change from Previous Season	↓ 13.6				
Valencia Oranges	1,899				
% Change from Previous Estimate	NC				
% Change from Previous Season	↓ 7.9				
Grapefruit	564				
% Change from Previous Estimate	NC				
% Change from Previous Season	↑ 5.4				
Lemons	1,036				
% Change from Previous Estimate	NC				
% Change from Previous Season	↓ 5.8				
Tangerines	970				
% Change from Previous Estimate	↓ 0.2				
% Change from Previous Season	↑ 4.5				







2020 Field CropsAcreage, Yield, and Production



	Planted	Harvested	l Yie	Yield U		Production		Unit
	(1,000 Acres)	(1,000 Acres)	(Units pe	r Acre)		(1,000 Uni	ts)	
Sugarcane	N/A	94	9	37.9	Ton	35,	985	Ton
% Change from Previous Estimate	N/A	↑ 0.	9 1	0.5		\uparrow	1.5	
% Change from Previous Season	N/A	↑ 3.	9 1	8.3		1	12.7	



Selected Upcoming Reports




February 11	Farm Labor Vegetables - Annual	
February 19	Cattle on Feed Farms and Land in Farms	
February 25	County Estimates: Corn, Sorghum, Soybeans Crop Values	
February 26	Agricultural Prices	
March 1	Cotton System - Monthly & Annual Fats & Oils - Monthly & Annual Grain Crushings - Monthly & Annual	
March 4	County Estimates: Rice	
March 9	Cotton Ginnings Crop Production	

https://www.nass.usda.gov/Publications/index.php



USDA AGRICULTURAL OUTLOOK FORUM





February 18-19, 2021 • https://www.usda.gov/oce/ag-outlook-forum

Registration is Now Open to USDA's 97th Agricultural Outlook Forum!

Building on Innovation: A Pathway to Resilience

Join us for this virtual event on February 18-19, 2021
The Forum is free to attend
Register Today



#StatChat





Ask NASS's Lance Honig about the *Crop Production* report in our live Twitter #StatChat.





All Reports Available At

www.nass.usda.gov

For Questions

(202) 720-2127

(800) 727-9540

nass@usda.gov