



## United States Department of Agriculture National Agricultural Statistics Service

#### **June Crop Production**

**Executive Summary** 

Lance Honig, Chief Crops Branch

June 11, 2019 12:00 P.M.





#### Contents

Field Crops	Fruit & Nuts	Specialty Crops
Winter Wheat	Citrus	Maple Syrup
	Prunes	
	Sweet Cherries	
	Tart Cherries	





## **Survey Overview**

	Ag Yield	Objective Yield	
Survey Type	Farmer Reported	Field Measurement	
Crops Included	Winter and Durum Wheat	Winter Wheat	
States	26	10	
Sample Size	3,430	825	
Collection Period	May 30 - June 6	May 25 - June 1	

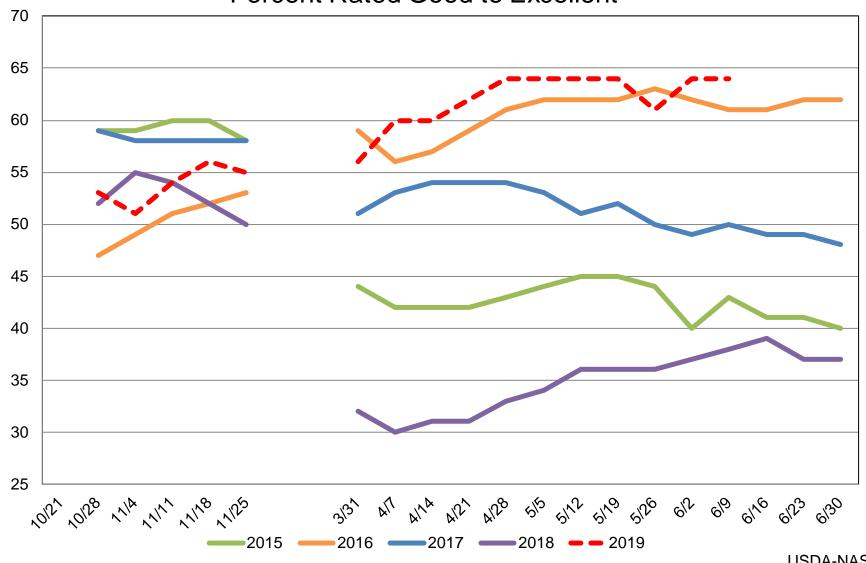


Percent



#### U.S. Winter Wheat Condition

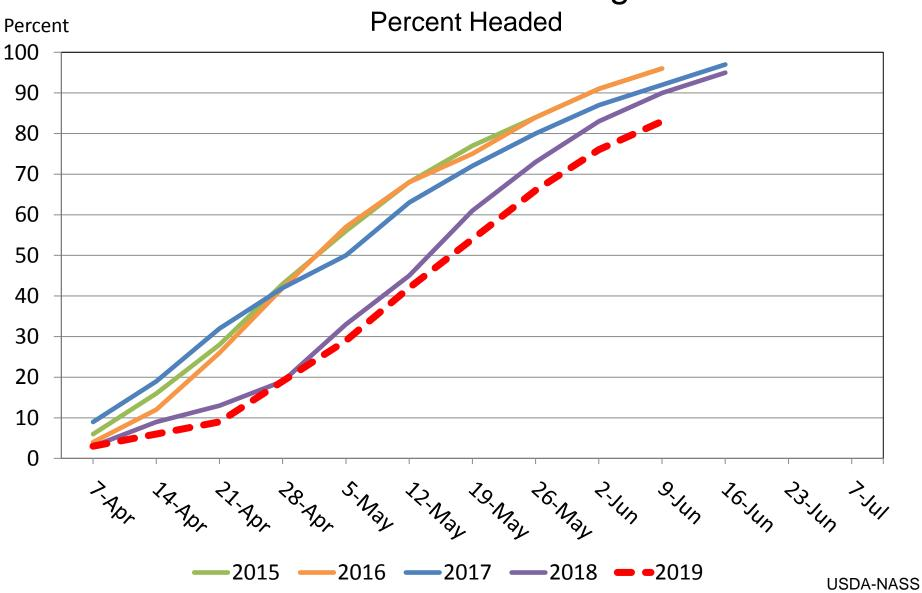








#### U.S. Winter Wheat Progress








## June 2019 Crop Production

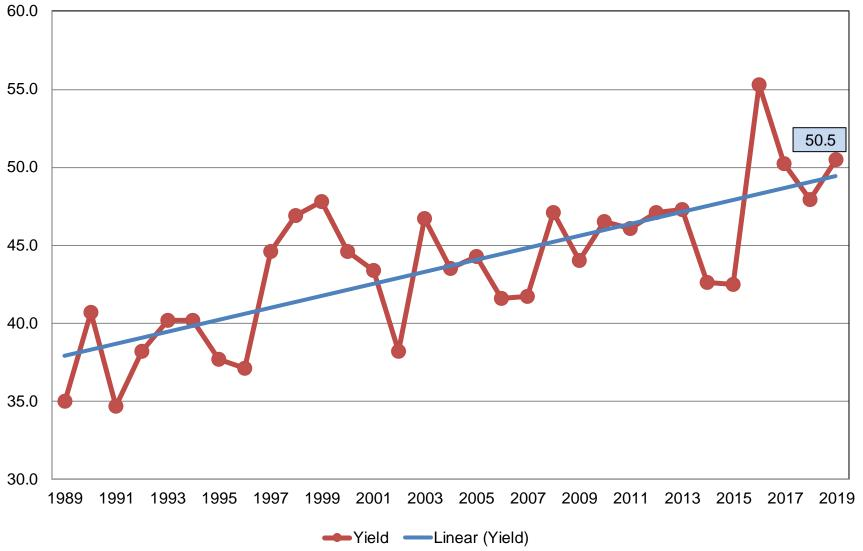
Crop	Unit	June 2019	% Change From Previous Forecast	% Change From Previous Season
Wheat, Winter				
Harvested	Mil Ac	25.2	NC	+1.9
Yield	Bu/Ac	50.5	+0.4	+5.4
Production	Bil Bu	1.27	+0.5	+7.6
Production by Class				
Hard Red	Mil Bu	794	+1.8	+20.0
Soft Red	Mil Bu	258	-2.4	-9.5
White	Mil Bu	222	-0.8	-6.1





#### Winter Wheat Yield



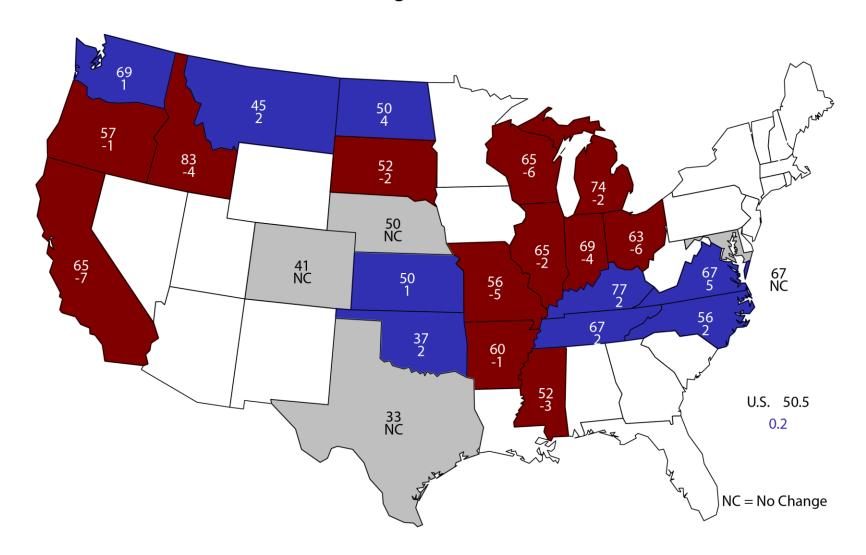








**Bushels and Change From Previous Estimate** 

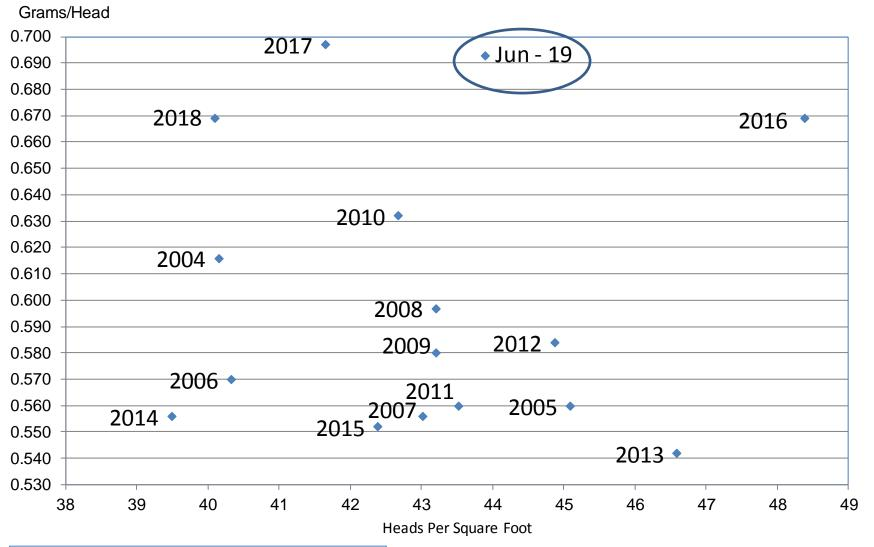




## Wheat Objective Yield Region



Heads Per Square Foot vs. Implied Head Weight

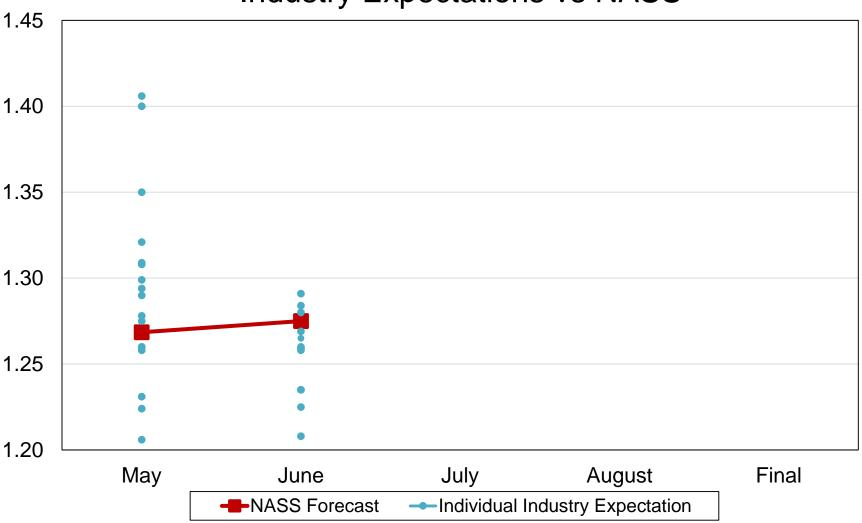




**Billion Bushels** 



## 2019 United States Winter Wheat Production Industry Expectations vs NASS







## June 2019 Crop Production

Crop	Unit	June 2019	% Change From Previous Forecast	% Change From Previous Season
Production				
Oranges	Mil Tons	5.25	-0.8	+33.8
Grapefruit	Thou Tons	604	-0.5	+16.8
Tangerines & Mandarins	Thou Tons	927	-0.1	+15.3





## June 2019 Crop Production

Crop	Unit	June 2019	% Change From Previous Forecast	% Change From Previous Season
Production				
Maple Syrup	Mil Gal	4.24	NA	+1.0
Prunes, dried	Thou Tons	110	NA	+37.5
Sweet Cherries	Thou Tons	362	NA	+13.2
Tart Cherries	Mil Lbs	290	NA	-17.7





## **Upcoming Reports**

Release Date	Report Title
June 13	Potato Stocks
June 18	Noncitrus Fruits and Nuts – Ann.
June 21	Cattle on Feed
June 27	Agricultural Prices Hogs and Pigs
June 28	Acreage Grain Stocks Rice Stocks
July 1	CAIR: Cotton System, Fats & Oils, and Grain Crushings
July 11	Crop Production







You can tweet questions in advance to @usda\_nass.

**#STATCHAT** 

Join @usda\_nass on Twitter using #StatChat on Tuesday, June 11 at 1 p.m. ET to discuss the \*Crop Production\* report with Lance Honig.

TUESDAY, JUNE 11 1PM ET





# United States Department of Agriculture National Agricultural Statistics Service

#### All Reports Available At

www.nass.usda.gov

#### **For Questions**

202-720-2127 800-727-9540 nass@usda.gov