



United States Department of Agriculture National Agricultural Statistics Service

July Crop Production Executive Summary

Lance Honig, Chief Crops Branch





Contents

Field Crops	Fruit and Nuts	Specialty Crops
Winter Wheat	Citrus	Tobacco
Other Spring Wheat	Apricots	
Durum Wheat	Almonds	
Barley		
Oats		





Survey Overview

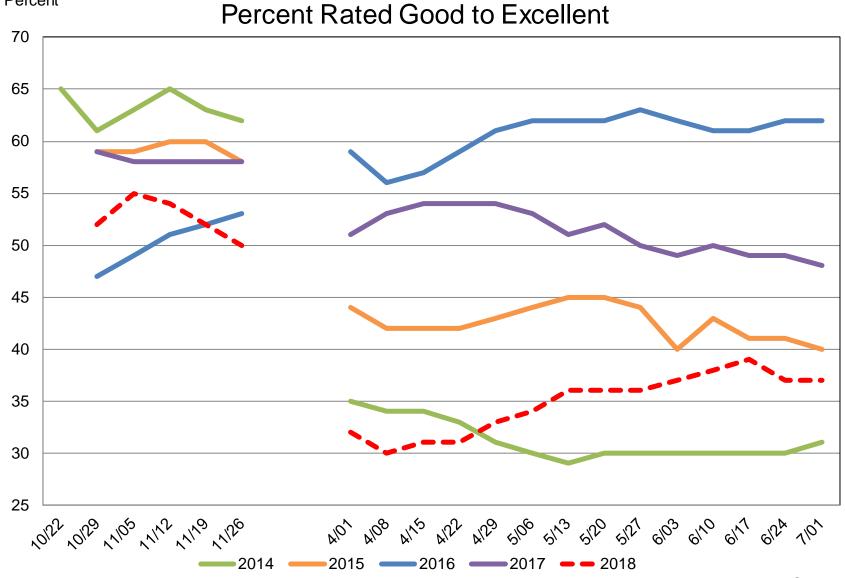
	Ag Yield	Objective Yield
Survey Type	Farmer Reported	Field Measurement
Crops Included	Winter, Other Spring, & Durum Wheat, Oats, Barley, Tobacco	Winter Wheat
States	34	10
Sample Size	6,841	1,470
Collection Period	June 29 – July 9	June 23 – July 1



Percent



U.S. Winter Wheat Condition



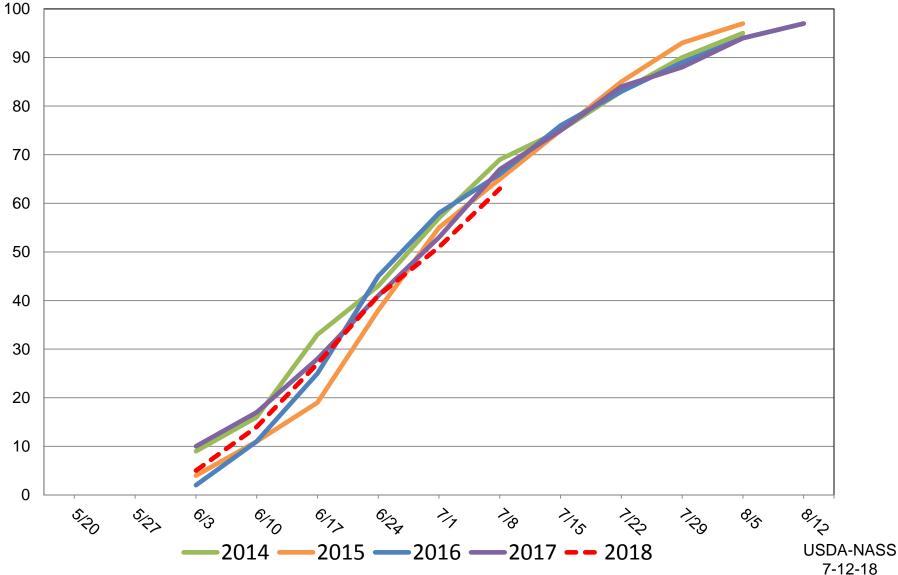


Percent



U.S. Winter Wheat Progress

Percent Harvested







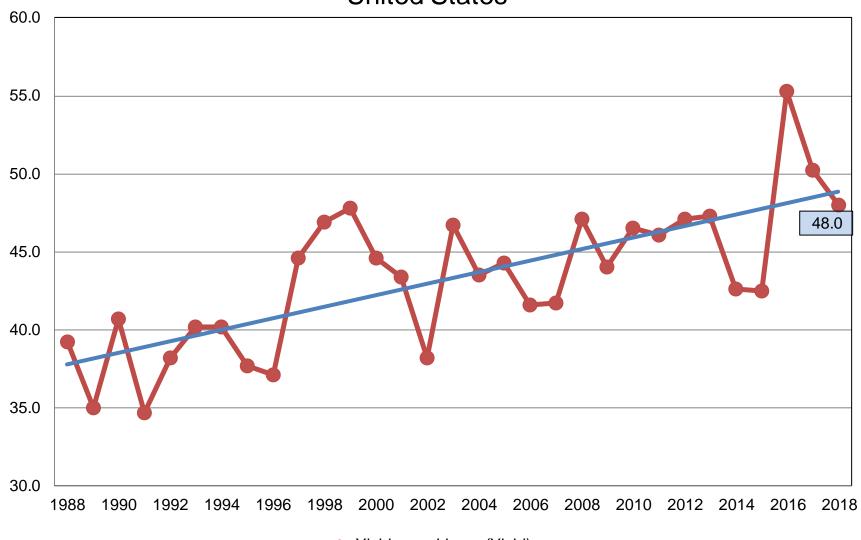
Сгор	Unit	July 2018	% Change From Previous Forecast	% Change From Previous Season
Wheat, Winter				
Harvested	Mil Ac	24.8	NC	-1.8
Yield	Bu/Ac	48.0	-0.8	-4.4
Production	Bil Bu	1.19	-0.4	-6.1
Production by Class				
Hard Red	Mil Bu	657	+1.1	-12.4
Soft Red	Mil Bu	303	-4.0	+3.6
White	Mil Bu	232	+0.2	+2.4





Winter Wheat Yield United States

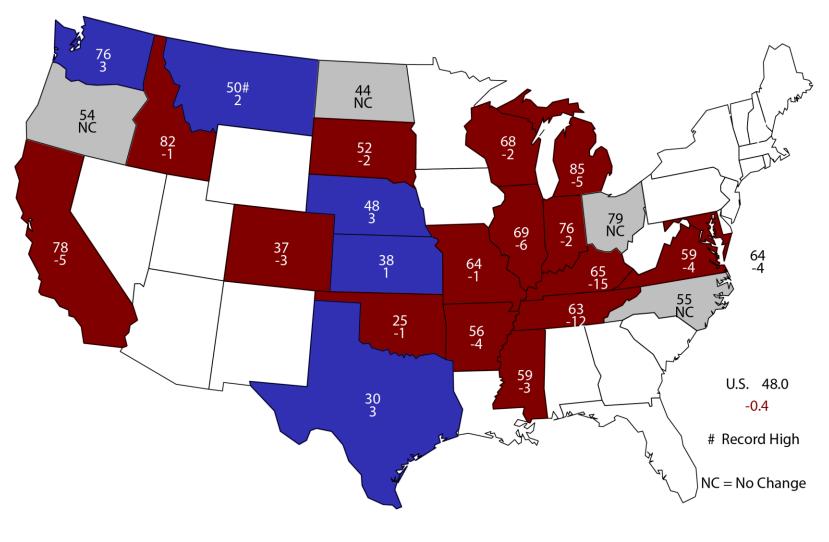
Bushels per Acre







July 1, 2018 Winter Wheat Yield Bushels and Change From Previous Estimate







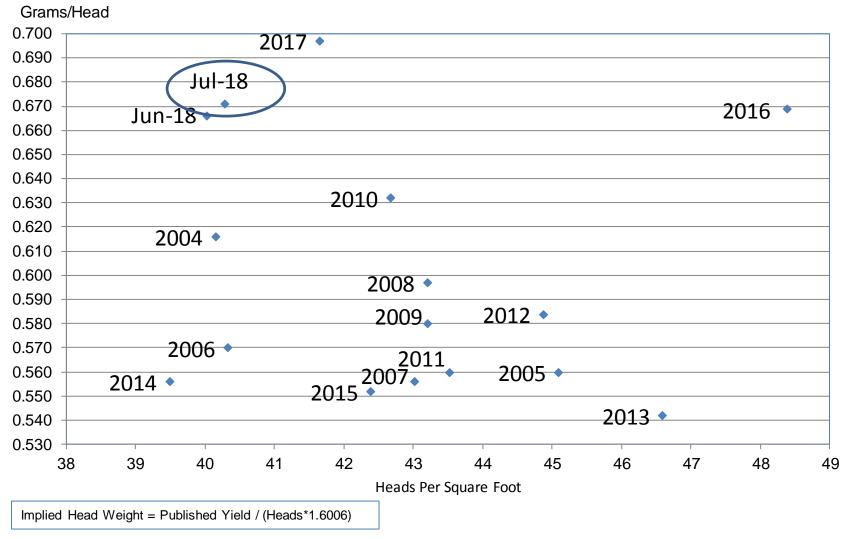
Winter Wheat Objective Yield - July Percent of Samples Processed in the Lab

Year	Mature Percent
2012	77
2013	55
2014	58
2015	64
2016	68
2017	69
2018	69





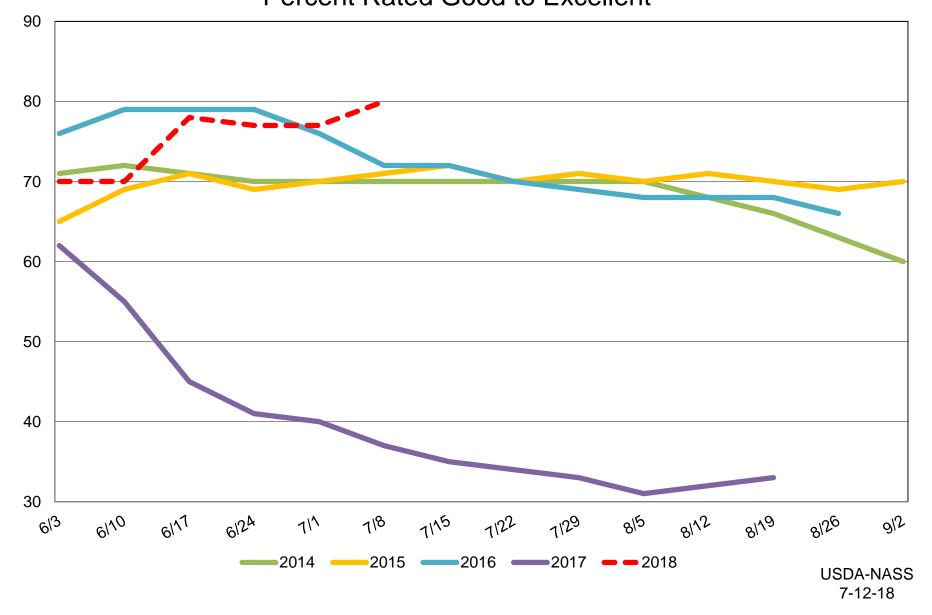
Wheat Objective Yield Region Heads Per Square Foot vs. Implied Head Weight







U.S. Other Spring Wheat Condition Percent Rated Good to Excellent







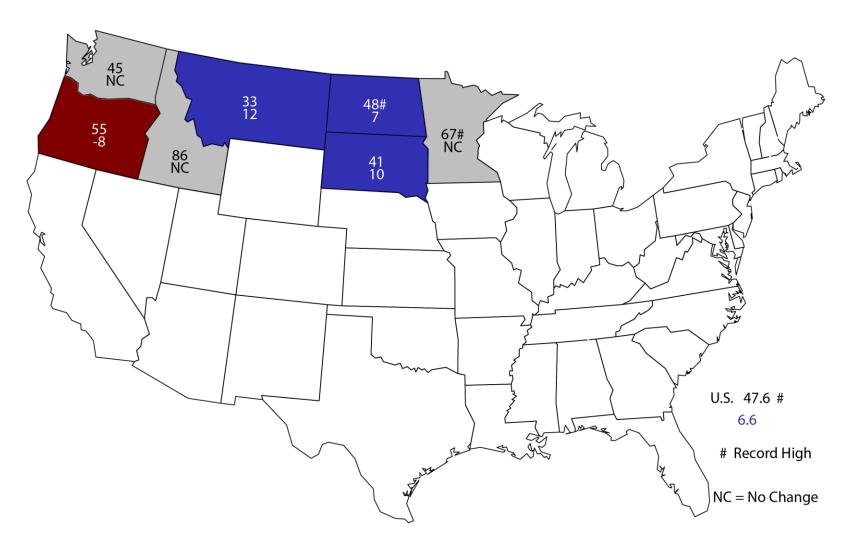
Сгор	Unit	July 2018	% Change From Previous Forecast	% Change From Previous Season
Wheat, Other Spring				
Harvested	Mil Ac	12.9	NC	+27.0
Yield	Bu/Ac	47.6	NA	+16.1
Production	Mil Bu	614	NA	+47.5





July 1, 2018 Other Spring Wheat Yield

Bushels and Change From Previous Year







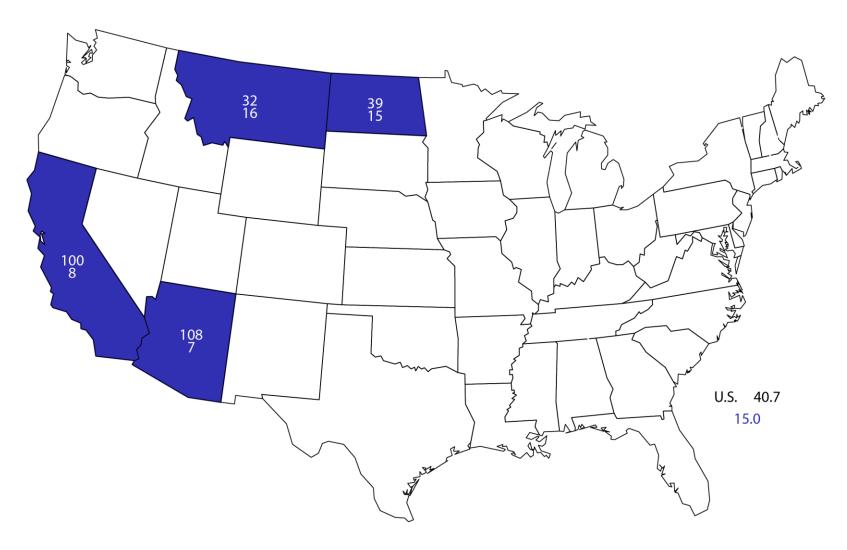
Сгор	Unit	July 2018	% Change From Previous Forecast	% Change From Previous Season
Wheat, Durum				
Harvested	Mil Ac	1.84	NC	-13.8
Yield	Bu/Ac	40.7	NA	+58.4
Production	Mil Bu	74.9	NA	+36.4





July 1, 2018 Durum Wheat Yield

Bushels and Change From Previous Year





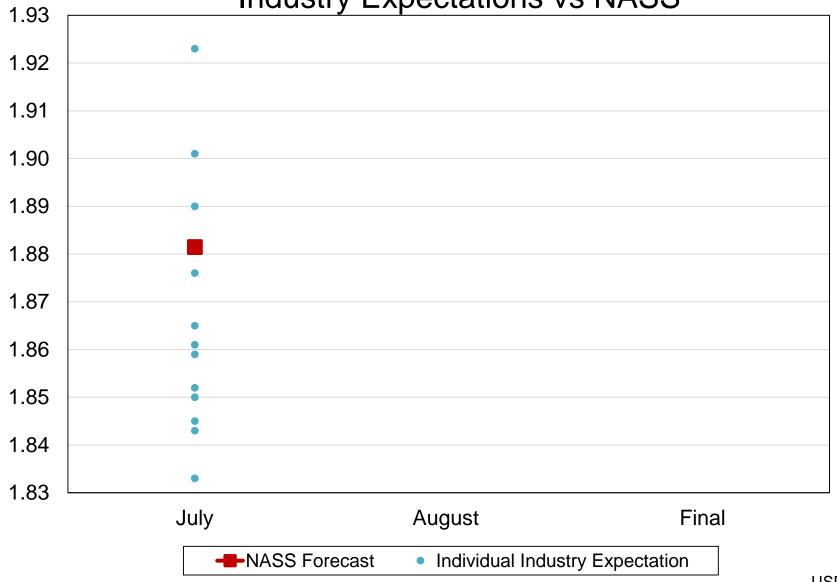


Сгор	Unit	July 2018	% Change From Previous Forecast	% Change From Previous Season
All Wheat				
Harvested	Mil Ac	39.6	NC	+5.3
Yield	Bu/Ac	47.5	NA	+2.6
Production	Bil Bu	1.88	NA	+8.1





2018 United States All Wheat Production Industry Expectations vs NASS

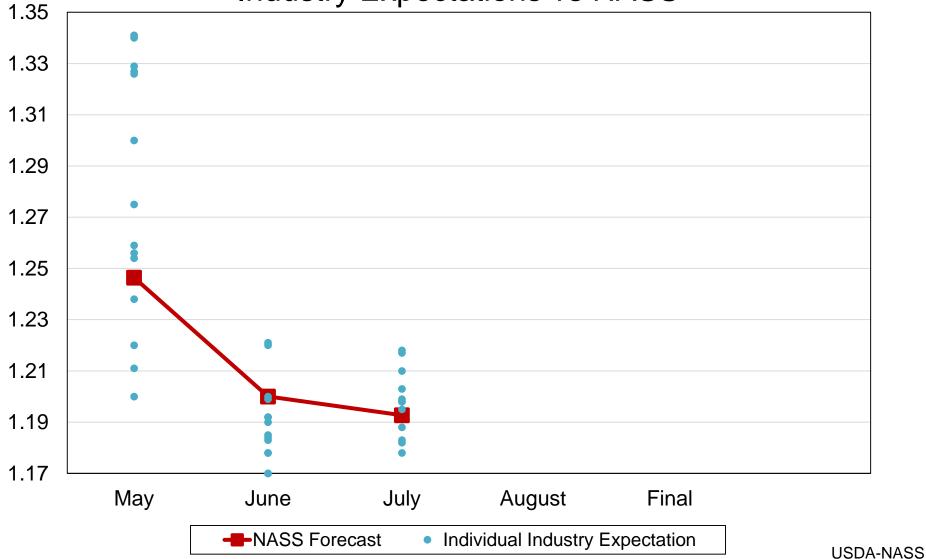




Billion Bushels



2018 United States Winter Wheat Production Industry Expectations vs NASS



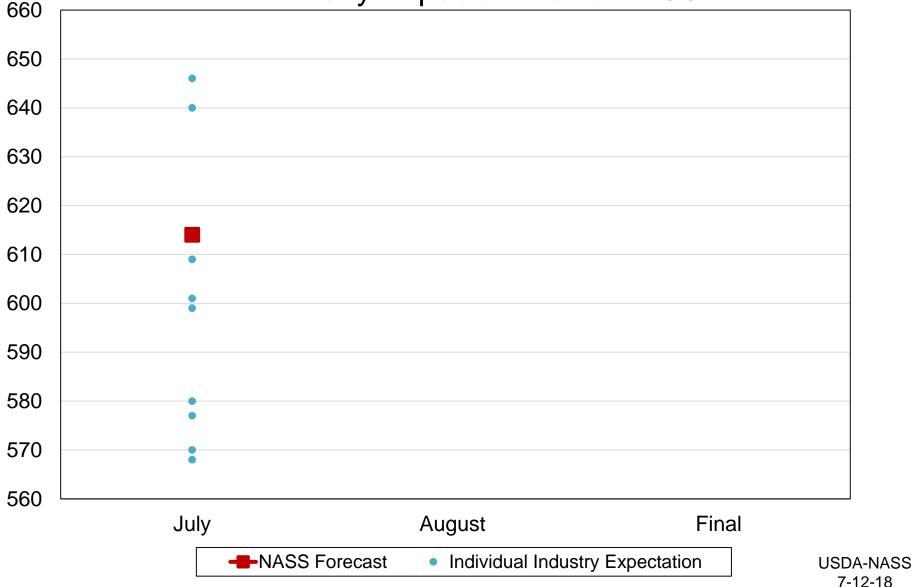
7-12-18



Million Bushels



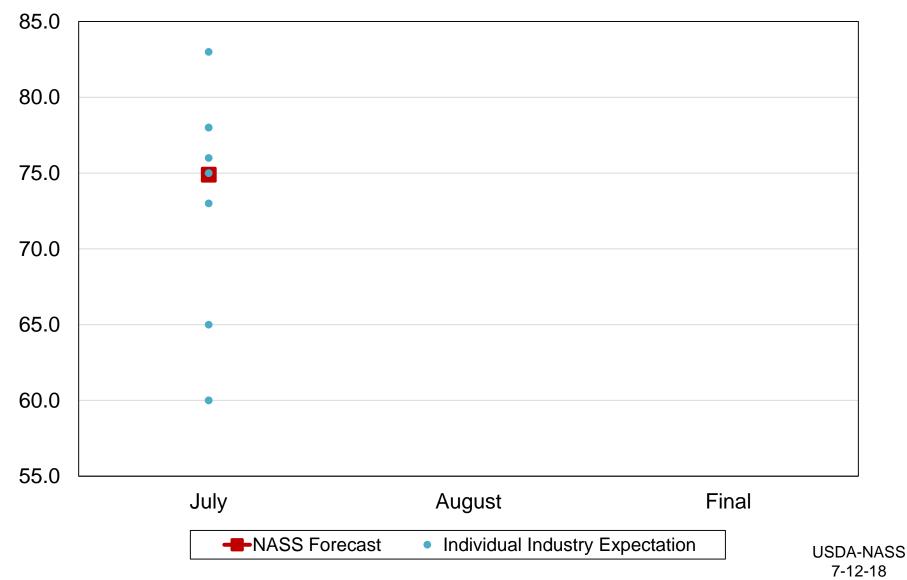
2018 United States Other Spring Wheat Production Industry Expectations vs NASS







Million Bushels2018 United States Durum Wheat ProductionMillion BushelsIndustry Expectations vs NASS







Crop	Unit	July 2018	% Change From Previous Forecast	% Change From Previous Season
Oats				
Harvested	Mil Ac	1.01	NC	+26.0
Yield	Bu/Ac	65.8	NA	+6.6
Production	Mil Bu	66.4	NA	+34.4
Barley				
Harvested	Mil Ac	2.05	NC	+4.7
Yield	Bu/Ac	75.6	NA	+4.1
Production	Mil Bu	155	NA	+8.9





Crop	Unit	July 2018	% Change From Previous Forecast	% Change From Previous Season
Production				
Oranges	Mil Tons	3.86	-0.8	-24.1
Grapefruit	Thou Tons	517	-6.5	-25.9
Tangerines & Mandarins	Thou Tons	836	-4.6	-19.1
Lemons	Thou Tons	872	NC	-1.6





Сгор	Unit	July 2018	% Change From Previous Forecast	% Change From Previous Season
Tobacco, Flue-Cured				
Harvested	Thou Ac	205	NC	-2.4
Yield	Lbs/Ac	2,111	NA	-4.0
Production	Mil Lbs	432	NA	-6.3





Сгор	Unit	July 2018	% Change From Previous Forecast	% Change From Previous Season
Production				
Almonds (CA)	Bil Lbs	2.45	+6.5	+7.9
Apricots	Thou Tons	39.8	NA	-12.8





Upcoming Reports

Release Date	Report Title
July 20	Cattle Cattle on Feed
July 30	Agricultural Prices
August 1	CAIR: Cotton System, Fats & Oils, Flour Milling, Grain Crushings Honey Bee Colonies
August 2	Cash Rents Farm Production Expenditures Land Values
August 10	Cotton Ginnings Crop Production





United States Department of Agriculture National Agricultural Statistics Service

All Reports Available At

www.nass.usda.gov

For Questions

202-720-2127 800-727-9540 nass@nass.usda.gov